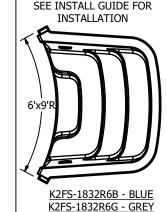
STEEL WALL POOL SYSTEM 18'-2" x 31'-5" FREEFORM DWG #: GS-11078-DB DATE: 8/3/2023 REV: - PAGE 1 OF 5

EST. VOL (US Gal): TBD

PERIMETER: 83'

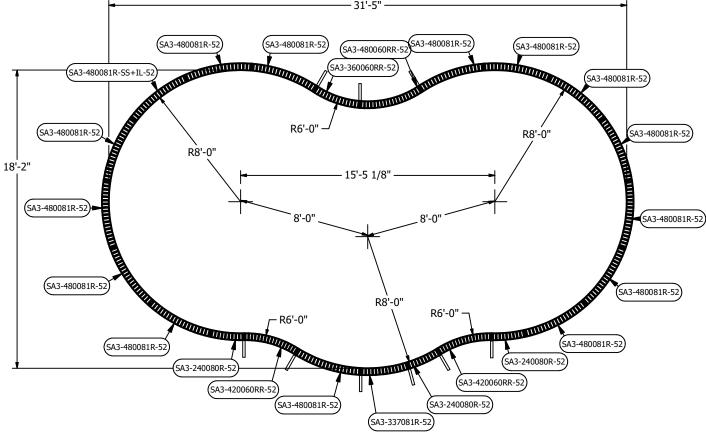
AREA (SqFt): 447

1832 FREEFORM INGROUND KIT



K2FS-1832R6W - WHITE

RADIUS STEP OPTION



	MATERIALS					
QTY	PART #	DESCRIPTION				
3	SA3-240080R-52	Stl Pnl 24" x 8'R (52" Tall)				
1	SA3-337081R-52	Stl Pnl 33 7/8" x 8'R - 1 Rib (52" Tall)				
1	SA3-360060RR-52	Stl Pnl 36" x 6'R Reverse (52" Tall)				
2	SA3-420060RR-52	Stl Pnl 42" x 6'R Reverse (52" Tall)				
1	SA3-480061RR-52	Stl Pnl 48" x 6'R Reverse - 1 Rib (52" Tall)				
14	SA3-480081R-52	Stl Pnl 48" x 8'R - 1 Rib (52" Tall)				
1	SA3-480081R-SS+IL-52	Stl Pnl 48" x 8'R Skim1084 + Inlet Left (52" Tall)				

				г		
				L		
		BRACE / HARI	BRACE / HARDWARE OPTIONS			
	QTY	PART NUMBER	DESCRIPTION	Γ		
	9	ST-1020ENB-52	Stl Brc Embedded Nut			
	٦	31-1020END-32	Brace+Stake	Г		
	1	HW-2002	Hdw Steel/Rrd Kit			
	2	HW-2013	Hdw Steel Add-on Kit (3/8"	Г		
) ~	٦	1100-2013	Bolts-100, 3/8" Nuts-100)			

	2011110						
	QTY	PART #	DESCRIPTION				
	1	HW-2012	Hdw No-Diving Plate (7/Bag)				
	1	HW-1007	Hdw 12x1" Tek Screws - 100/Box				
	1	ATG-1001G	Alu Txt Clips - Grey - 15/Bag				
	2	ATG-960084RG	Alu Txt 8'x8'R Bullnose Std - Grey				
		A1G-900064RG	-4/Box				
	1	ATG-960081RG	Alu Txt 8'x8'R Bullnose Std - Grey				
	1	A1G-900061RG	-1/Box				
3"	2	ATG-960061RRG	Alu Txt 8'x6'R Reverse Bullnose Std -				
		AIG-900001KKG	Grey -1/Box				

COPING

NO DIVING PANGER: DIVING MAY RESULT IN SERIOUS INJURY OR DEATH.

Signage must be permanantly attached

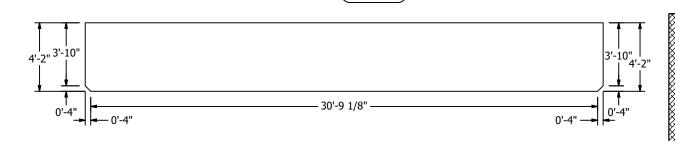
around the perimeter of the pool.

THIS DOCUMENT IS FOR ILLUSTRATIVE PURPOSES ONLY.

Original Equipment Manufacturer makes only those prepresentations which are stated in its written warranty. Any other representations, statements, or contracts made by the dealer/contractor to the customer regarding any components produced by Original Equipment Manufacturer are attributable to the dealer/contractor only. The dealer or contractor who sells or installs your pool is an independant contractor and is not an agent or employee of Original Equipment Manufacturer. The construction methods illustrated here are suggestions and apply only to normal ground conditions. There may be additional precautions and/or methods of construction. The responsibility is the contractor's. A safety line, with buoys, is to be permanently attached 1-0" to the shallow side of the point of first slope change. —Officeret methods and precautions may be dictated by various ground conditions. This is to be determined by and is the responsibility of the contractor who is not an agent of the manufacturer of the component parts. -Installation is to be done in accordance with all federal, state and local building codes, as well as AN.S.I.N.S.P.I. suggested standards.—BOTTOM STROTT MET OR EXCEED ANSI/OR SILDING EQUIPMENT ON RESIDENTIAL POURS of BOARDS AND/OR SILDING EQUIPMENT ON RESIDENTIAL POURS. If diving boards and/or sliding equipment is installed by the contractor, such diving boards and sliding equipment MIST BE INSTALLED WITHIN THE GUIDMENT ON RESIDENTIAL POURS OF AND/OR SILDING EQUIPMENT ON RESIDENTIAL POURS AND AND/OR SILDING EQUIPMENT ON RESIDENTIAL POURS AND AND/OR SILDING EQUIPMENT ON RESIDENTIAL POURS. If diving boards and or sliding equipment MIST BE INSTALLED WITHIN THE



STEEL WALL POOL SYSTEM 18'-2" x 31'-5" FREEFORM DWG #: GS-11078-DB DATE: 8/3/2023 REV: -PAGE 2 OF 5 AREA (SqFt): 447 PERIMETER: 83' EST. VOL (US Gal): TBD - 31'-5" SA3-480081R-52 (SA3-480061RR-52) (SA3-360060RR-52) (SA3-3600RR-52) (SA3-3600RR-52) (SA3-3600RR-52) (SA3-3600RR-52) (SA3-0'-4" 3'-10" SA3-480081R-SS+IL-52 SA3-480081R-52 . SA3-480081R-52 18'-2" SA3-480081R-52 R8'-0" 17'-5 1/2" SA3-480081R-52 R6'-4" R6'-0" R8'-0" R7'-8" SA3-240080R-52 SA3-420060RR-52 SA3-480081R-52 SA3-480081R-52 SA3-480081R-52



SA3-337081R-52

SA3-240080R-52

around the perimeter of the pool.

0'-4"

--| |--- 3'-10"

THIS DOCUMENT IS FOR ILLUSTRATIVE PURPOSES ONLY.

Diriginal Equipment Manufacturer makes only those representations which are stated in its written warranty. Any other representations, statements, or contracts made by the dealer/contractor to the customer regarding any components produced by Original Equipment Manufacturer are attributable to the dealer/contractor only. The dealer or contractor who sells or installs your pool is an independant contractor and is not an agent or employee of Original Equipment Manufacturer. The construction methods illustrated here are suggestions and apply only to normal ground conditions. There may be additional precautions and/or methods of construction. The responsibility is the contractor's. As safety line, with buors, is to be remainer that and the contractor who change. Different methods and precautions may be declated by various ground conditions. This is to be determined by and is the responsibility of the contractor who is not an agent of the manufacturer of the component parts. -Installation is to be done in accordance with all federal, state and local building codes, as well as A.N.S.J.N.S.P.J.N.S.P.S. P.E.COMMENDED STANDADSS -NO DIVINIS' agingeng must be permanently attached to the entire permittener of the pool. See instructions with sinance. -TI SEE-ECOMMENDER TO NO TINISTALLY INJURISE PROPRIED.

NOTIFIED TO NOTIFIED TRANSPORT OF NOTIFIED TRANSPORT. Signage must be permanently attached around the permanently attached to the entire permanent of the pool, See instancians with signage must be permanently attached to the entire permanent of the pool, See instancians with signage must be permanently attached to the entire permanent of the pool, See instancians with signage must be permanently attached to the entire permanent of the pool, See instancians with signage must be permanently attached to the entire permanent of the pool, See instancians with signage must be permanently attached to the entire permanent of the pool, See instancians with signage must be permanently attached to the entire permanent of the pool, See instancians with signage must be permanently attached to the entire permanent of the pool, See instancians with signage must be permanently attached to the entire permanent of the pool, See instancians with signage must be permanently attached to the entire permanent of the pool, See instancians with signage. It is a support to the pool, See instancians with signage must be permanently attached to the entire permanent of the pool, See instancians with signage. It is a support to the pool, See instancians with signage. It is a support to the pool, See instancians with signage. It is a support to the pool, See instancians with signage. It is a support to the pool, See instancians with signage. It is a support to the pool, See instancians with signage. It is a support to the pool, See instancians with signage. It is a support to the pool, See instancians with signage. It is a support to the pool, See instancians with signage. It is a support to the pool, See instancians with signage. It is a support to the pool, See instancians with signage. It is a support to the

SA3-480081R-52





ST-1020ENB-52

(SIDE PROFILE)

CONCRETE

STE	EL WALL POOL SYS	TEM					
.8'-2" x 31'-5" FREEFORM							
78-DB	DATE: 8/3/2023	REV: -	PAGE 3 OF 5				

EST. VOL (US Gal): TBD

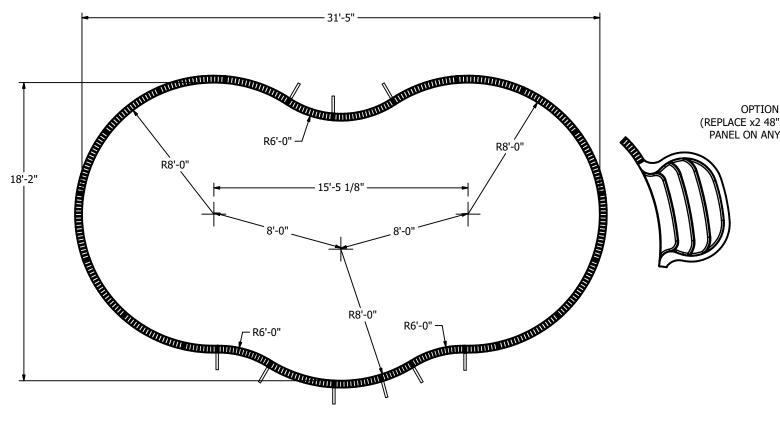
PERIMETER: 83'

DWG #: GS-1107

AREA (SqFt): 447

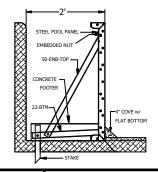


K2FS-1832F6RB - BLUE K2FS-1832F6RG - GREY K2FS-1832F6RW - WHITE (KIT CONTAINS x1 SA3F-2350R-52 PANEL WHICH CAN BE USED IN COMBINATION TO ACCOMATED 6'R STEP)



(REPLACE x2 48" RADIUS PANEL ON ANY SIDE)

> ST-1020ENB-52 (SIDE PROFILE)





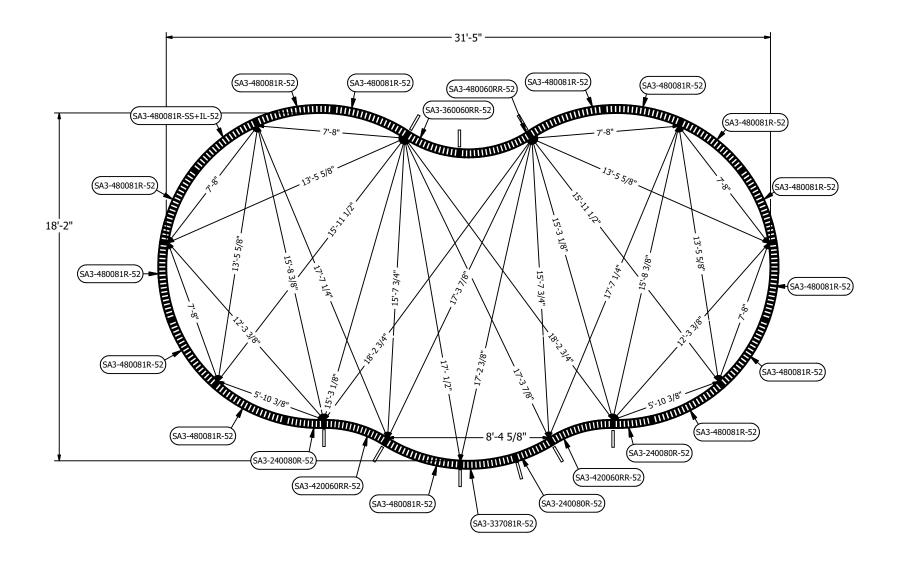
THIS DOCUMENT IS FOR ILLUSTRATIVE PURPOSES ONLY.

Original Equipment Manufacturer makes only those representations which are stated in its written warranty. Any other representations, statements, or contracts made by the dealer/contractor to the customer regarding any components produced by Original Equipment Manufacturer are attributable to the dealer/contractor only. The dealer or contractor who sells or installs your pool is an independent contractor and is not an agent or employee of Original Equipment Manufacturer. The contractor who sells or installs your pool is an independent contractor and is not an agent or employee of Original Equipment Manufacturer. The produced by Original Equipment Manufacturer are attributable to the dealer/contractor only. The dealer or contractor who sells or installs your pool is an independent contractor and is not an agent or employee of Original Equipment Manufacturer. The produced by Original Equipment Manufacturer. The produced by Original Equipment Manufacturer are attributable to the dealer/contractor only. The dealer or contractor who sells or installs your pool is an independent contractor. S. and series in the produced by Original Equipment Manufacturer. The produced original Equipment Manufacturer. The produced or original Equipment Manufacturer. The produced original Equipment Manufacturer. T





STEEL WALL POOL SYSTEM					
18'-2" x 31'-5" FREEFORM					
DWG #: GS-11078-DB		DATE: 8/3/2023		REV: -	PAGE 4 OF 5
AREA (SqFt): 447	47 PERIMETER: 83'		EST. VOL (US Gal): TBD		











STEEL WALL POOL SYSTEM					
18'-2" x 31'-5" FREEFORM					
DWG #: GS-11078-DB		DATE: 8/3/2023		REV: -	PAGE 5 OF 5
AREA (SqFt): 447	SqFt): 447 PERIMETER: 83'		EST. VOL (US Gal): TBD		

