STEEL WALL POOL SYSTEM						
12' x 24' OVAL						
NG #: GS-12296-DB		DATE: 8/3/2023		REV: -	PAGE 1 OF	4
REA (SqFt): 281 PER		RIMETER: 61.7	EST.	VOL (US G	al): N/A	

1224 OVAL INGROUND KIT

K2FS-1224V6RB - BLUE K2FS-1224V6RG - GREY K2FS-1224V6RW - WHITE RADIUS STEP OPTION SEE INSTALL GUIDE FOR INSTALLTION

RADIUS STEP OPTION
SEE INSTALL GUIDE FOR

24'-0"	
6'-0"	
SA3-480061R-52 9'-9 1/4" SA3-480061R-52 9'-9 1/4" 9'-9 1/4"	
)
12'-0" SA3-480061R-52 9'-9 1/4" 9'-9 1/4" 6'-11 1/2" SA3-480061R-52 SA3-410061R-52	
SA3-410061R-52 SA3-4801-52 SA3-4801-52 SA3-4801-52	

BILL OF MATERIALS							
QTY	PART NUMBER	ER DESCRIPTION					
5	SA3-4801-52	Stl Pnl 48" Plain (52" Tall) - 1 Rib					
1	SA3-4801SS+IL-52	Stl Pnl 48" Skimmmer (1084)+Inlet Lft					
		(52" Tall) (52" Tall) - 1 Rib					
6	SA3-480061R-52	Stl Pnl 48" x 6'R (52" Tall) - 1 Rib					
4	SA3-410061R-52	Stl Pnl 41" x 6'R (52" Tall)- 1 Rib					
		THIS DOCUMENT IS FOR ILLUSTRATIVE PURPOSES ONLY.					

	BRACE / HARDWARE OPTIONS					
QT'	PART NUMBER	DESCRIPTION				
8	ST-1020ENB-52	Stl Brc Embedded Nut Brace+Stake				
12	ST-1012DK	Stl Brc Drive Stake (1 Piece)				
1	HW-2002	Hdw Steel/Rrd Kit				
	HW-2013	Hdw Steel Add-on Kit (3/8"				
	IUAA-5012	Bolts-100, 3/8" Nuts-100)				

COPING					
QTY	PART NUMBER	DESCRIPTION			
1	HW-2012	Hdw No-Diving Plate(7/Bag)			
1	HW-1007	Hdw 12x1" Tek Screws - 100/Box			
1	ATG-1001G	Alu Txt Clips - Grey - 15/Bag			
1	ATG-960064RG	Alu Txt 8'x6'R Bullnose Std - Grey -4/Box			
1	ATG-960061RG	Alu Txt 8'x6'R Bullnose Std - Grey -1/Box			
1	ATG-9604G	Alu Txt 8' Bull Std-Str Grey-4/Box			

6'-0"

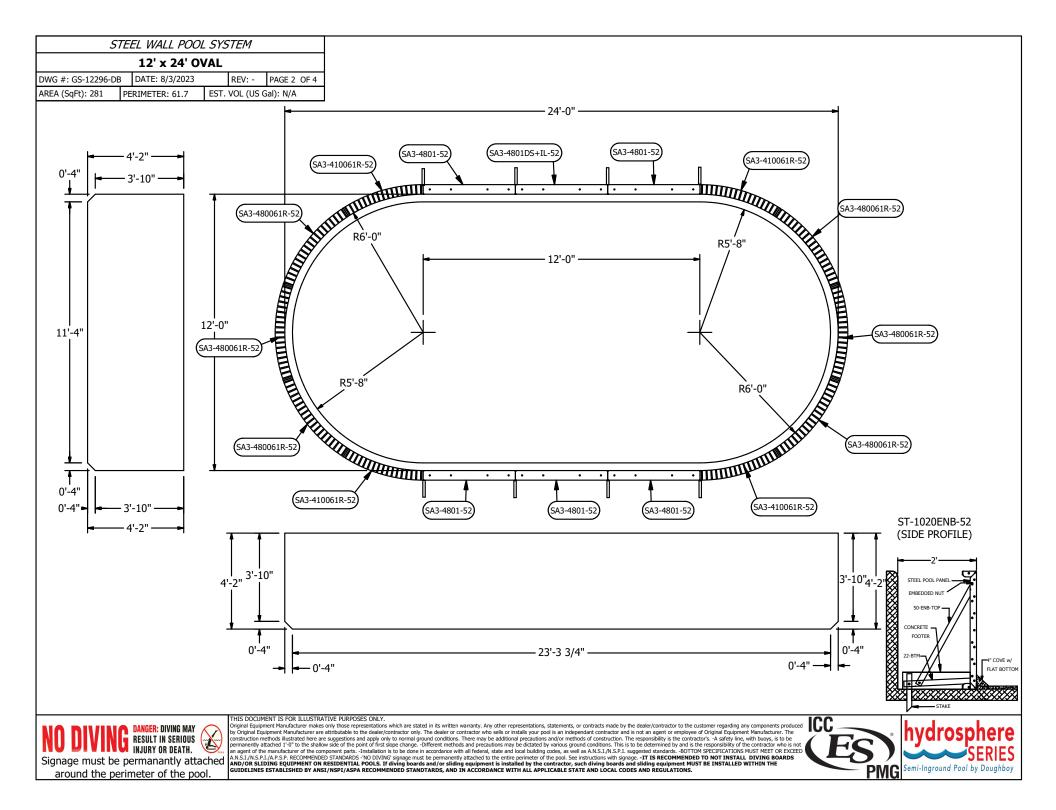


around the perimeter of the pool.

THIS DOCUMENT IS FOR ILLUSTRATIVE PURPOSES ONLY.
Original Equipment Manufacturer makes only those representations which are stated in its written warranty. Any other representations, statements, or contracts made by the dealer/contractor to the customer reparding any components produced by Original Equipment Manufacturer are actinuously to the dealer/contractor only. The dealer or contractor who sells or installs you pool is an independant contractor and is not an agent or employee of Original Equipment Manufacturer. The permanently attached 1-0" to the shallow side of the point of first slope change. Different methods and precautions may be dictated by various ground conditions. This is to be determined by and is the responsibility of the contractor who is not an agent of the manufacturer of the component parts. -Installation is to be done in accordance with all defectal, state and building codes, as well as A.N.I.A.N.S.P.I. suggested standards. -BOITONS MIST MEET OR EXCEED A.N.S.I./N.S.P.I.A.P.S.P. RECOMMENDED TO NOT INSTALL DIVING BOARDS AND IN ACCORDANCE WITH ALL APPLICABLE STATE AND LOCAL CODES AND REGULATIONS.



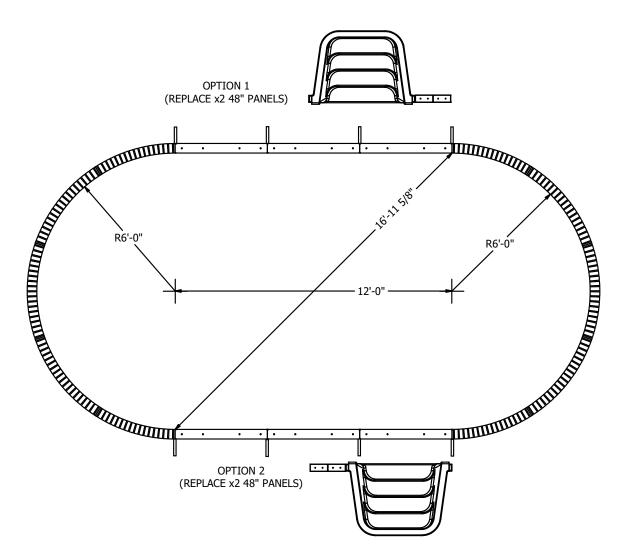
<u>K2FS-1224V6SB - BLUE</u> <u>K2FS-1224V6SG - GREY</u> <u>K2FS-1224V6SW - WHITE</u>



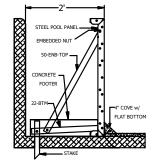
STEEL WALL POOL SYSTEM					
12' x 24' OVAL					
DWG #: GS-12296-DB		DATE: 8/3/2023	23 REV: - PAGE		PAGE 3 OF 4
AREA (SqFt): 281	PERIMETER: 61.7 EST. VOL (US Gal): N/A		ial): N/A		



K2FS-1224V6SB - BLUE K2FS-1224V6SG - GREY K2FS-1224V6SW - WHITE (KIT CONTAINS x2 SA3-1200-52 PANELS WHICH CAN BE USED IN COMBINATION TO ACCOMATED 6' STEP)









THIS DOCUMENT IS FOR ILLUSTRATIVE PURPOSES ONLY.
Original Equipment Manufacturer makes only those representations which are stated in its written warranty. Any other representations, statements, or contracts made by the dealer/contractor to the customer regarding any components produced by Original Equipment Manufacturer are attributable to the dealer/contractor only. The dealer or contractor who sells or installs your pool is an independant contractor and is not an agent or employee of Original Equipment Manufacturer. The construction methods illustrated here are suggestions and apply only to normal ground conditions. There may be additional precautions may contract to construction. The responsibility is the contractor's. A safety line, with buoys, is to be permanently attached 1'-0' to the shallow side of the point of first slope change. Different methods and operacturions may ground conditions. This is to be determined by and is the responsibility of the contractor who is not an agent of the manufacturer of the component parts. -Installation is to be done in accordance with all federal, state and local building codes, as well as A.N.S.I./N.S.P.I. suggested standards. -BOTTOM SPECIFICATIONS MUST MEET OR EXCEED A.N.S.I./N.S.P.I. suggested standards. -BOTTOM SPECIFICATIONS MUST MEET OR EXCEED A.N.S.I./N.S.P.I. suggested standards. -BOTTOM SPECIFICATIONS MUST MEET OR EXCEED A.N.S.I./N.S.P.I. suggested standards. -BOTTOM SPECIFICATIONS MUST MEET OR EXCEED A.N.S.I./N.S.P.I. suggested standards. -BOTTOM SPECIFICATIONS MUST MEET OR EXCEED A.N.S.I./N.S.P.I. suggested standards. -BOTTOM SPECIFICATIONS MUST MEET OR EXCEED A.N.S.I./N.S.P.I. suggested standards. -BOTTOM SPECIFICATIONS MUST MEET OR EXCEED A.N.S.I./N.S.P.I. suggested standards. -BOTTOM SPECIFICATIONS MUST MEET OR EXCEED A.N.S.I./N.S.P.I. suggested standards. -BOTTOM SPECIFICATIONS MUST MEET OR EXCEED A.N.S.I./N.S.P.I. suggested standards. -BOTTOM SPECIFICATIONS MUST MEET OR EXCEED A.N.S.I./N.S.P.I. suggested standards. -BOTTOM SPECIFICATIONS MUST MEET OR E





STEEL WALL POOL SYSTEM				
12' x 24' OVAL				
DWG #: GS-12296-DB	DATE: 8/3/2023	REV: -	PAGE 4 OF 4	

PERIMETER: 61.7

Signage must be permanantly attached

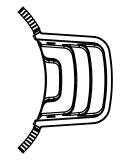
around the perimeter of the pool.

AREA (SqFt): 281

K2FS-1224V6RB - BLUE K2FS-1224V6RG - GREY K2FS-1224V6RW - WHITE

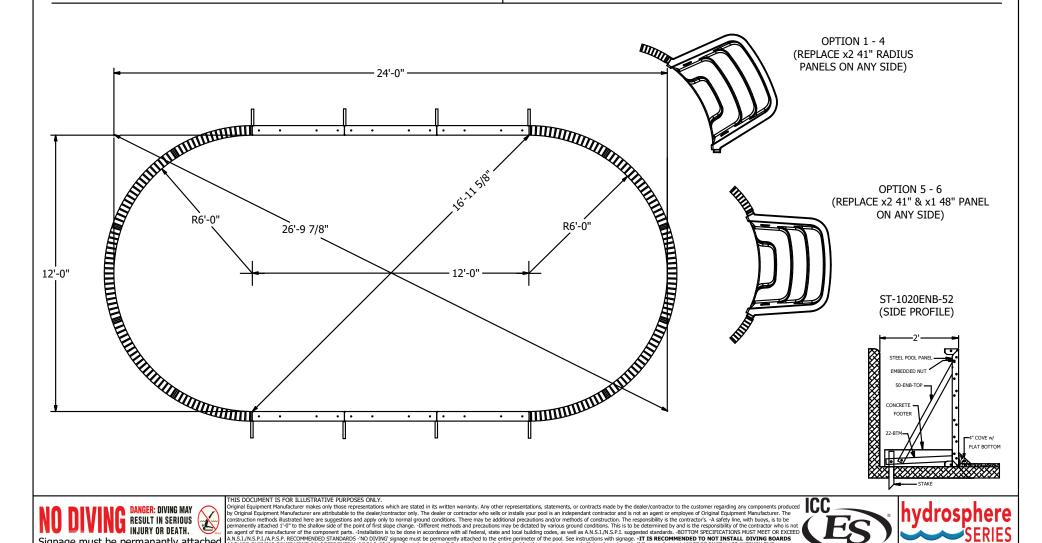
EST. VOL (US Gal): N/A

(KIT CONTAINS x1 SA3F-0830R-52 PANEL WHICH CAN BE USED IN COMBINATION TO ACCOMATED 6'R STEP)



K2FS-1224V6RB-C - BLUE K2FS-1224V6RG-C - GREY K2FS-1224V6RW-C - WHITE (KIT CONTAINS x2 SA3F-2840R-52 PANEL WHICH CAN BE USED IN COMBINATION TO ACCOMATED 6'R STEP)

Semi-Inground Pool by Doughboy



an agent of the inlandary of the commence of t