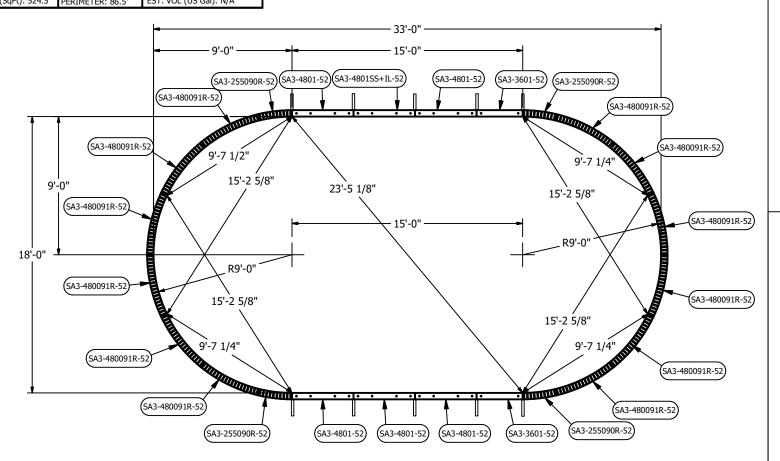
## 

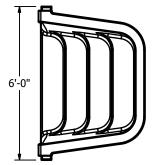
## 1833 OVAL INGROUND KIT





K2FS-1833V6RB - BLUE K2FS-1833V6RG - GREY K2FS-1833V6RW - WHITE

## SEE INSTALL GUIDE FOR INSTALLTION



<u>K2FS-1833V6SB - BLUE</u> <u>K2FS-1833V6SG - GREY</u> K2FS-1833V6SW - WHITE

| BILL OF MATERIALS |                  |   |  |  |  |  |  |  |
|-------------------|------------------|---|--|--|--|--|--|--|
| QTY               | PART NUMBER      | DESCRIPTION                                       |  |  |  |  |  |  |
| 2                 | SA3-3601-52      | Stl Pnl 36" Plain (52" Tall) - 1 Rib              |  |  |  |  |  |  |
| 5                 | SA3-4801-52      | Stl Pnl 48" Plain (52" Tall) - 1 Rib              |  |  |  |  |  |  |
| 1                 | SA3-4801SS+IL-52 | Stl Pnl 48" Skim(1084)+Inlet Lft (52" Tall)-1 Rib |  |  |  |  |  |  |
| 4                 | SA3-255090R-52   | Stl Pnl 25 5/8" x 9'R                             |  |  |  |  |  |  |
| 12                | SA3-480091R-52   | Stl Pnl 48" x 9'R (52" Tall) - 1 Rih              |  |  |  |  |  |  |

| 1 | BRACE / HARDWARE OPTIONS |               |  |  |  |
|---|--------------------------|---------------|--|--|--|
| ╛ | QTY                      | PART NUMBER   | DESCRIPTION                                |  |  |
| 4 | 10                       | ST-1020ENB-52 | Stl Brc Embedded Nut Brace+Stake           |  |  |
| 4 | 16                       | ST-1012DK     | Stl Brc Drive Stake (1 Piece)              |  |  |
| 1 | 1                        | HW-2002       | Hdw Steel/Rrd Kit                          |  |  |
| 4 | 3 HW-2013                |               | Hdw Steel Add-on Kit (3/8" Bolts-100, 3/8" |  |  |
|   |                          |               | Nuts-100)                                  |  |  |

| 4 |     | COPING       |  |  |  |  |  |
|---|-----|--------------|--|--|--|--|--|
| 4 | QTY | DESCRIPTION  |  |  |  |  |  |
|   | 1   | HW-2012      | Hdw No-Diving Plate(7/Bag)             |  |  |  |  |
|   |     |              | Hdw 12x1" Tek Screws - 100/Box         |  |  |  |  |
| 1 | 1   | ATG-1001G    | Alu Txt Clips - Grey - 15/Bag          |  |  |  |  |
|   | 1   | ATG-9604G    | Alu Txt 8' Bullnose Std-Str-Grey-4/Box |  |  |  |  |
|   | 2   | ATG-960094RG | Alu Txt 8'x9'R Bullnose Std-Grey-4/Box |  |  |  |  |
|   |     |              |  |  |  |  |  |

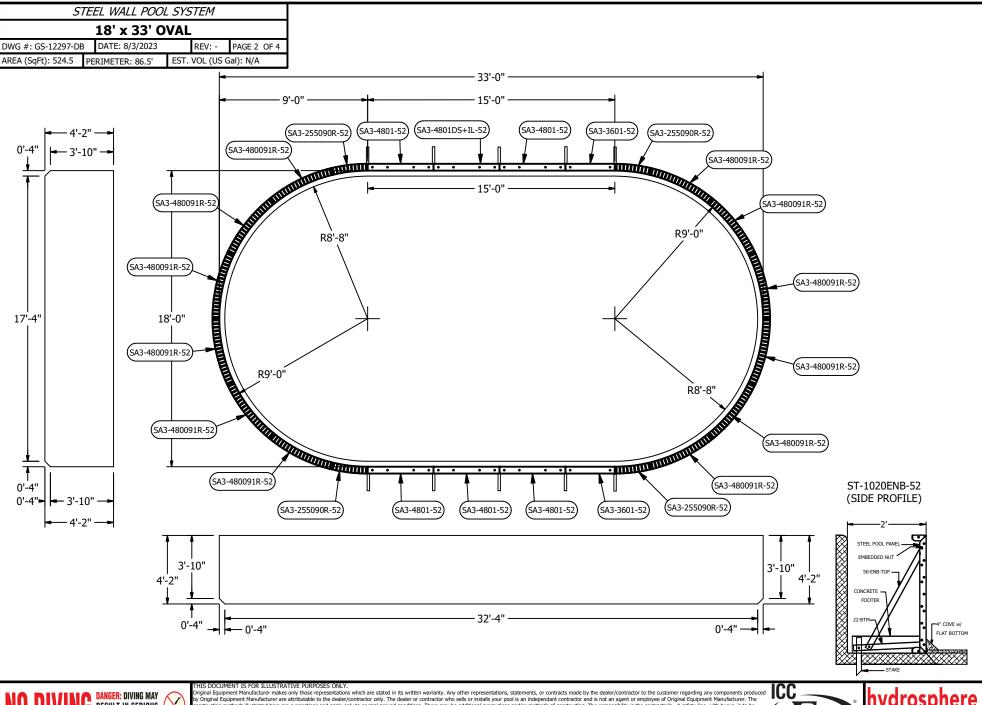


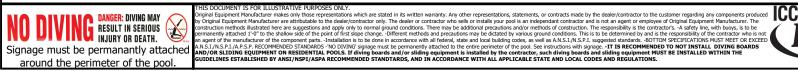
around the perimeter of the pool.

THIS DOCUMENT IS FOR ILLUSTRATIVE PURPOSES ONLY.
Original Equipment Manufacturer makes only those representations which are stated in its written warranty. Any other representations, statements, or contracts made by the dealer/contractor to the customer regarding any components produced by Original Equipment Manufacturer are attributable to the dealer/contractor only. The dealer or contractor who sells or installs your pool is an independant contractor and is not an agent or employee of Original Equipment Manufacturer. The construction methods illustrated here are suggestions and apply only to normal ground conditions. There are possible illy is the contractors. As afterly less the permanently attached 1°0° to the shallow side of the point of first slope change. -Different methods and precautions and/or methods of construction. The responsibility of the contractor who is not an agent or the healtow side of the point of first slope change. -Different methods and precautions and/or methods of constructions. This is to be determined by and is the responsibility of the contractor who is not an agent of the manufacturer of the component parts. -Installation is to be done in accordance with all faultifuling codes, as well as A.N.S.I.N.S.P.I. suggested andards. -BOTTOM SPECIFICATIONS MIST MEET GREATED RECORDED STANDARDS -NO DIVING Signage must be permanently attached to the entire perimeter of the pool. See instructions with signage. -IT IS RECOMMENDED TO NOT INSTALL DIVING BOARDS AND IN ADMINISTED STANDARDS -NO DIVING SIGNAGE STANDARDS -NO DIVING SIGNAGE MIST STANDARDS -NO DIVING SIGNAGE STANDARDS -NO SIGNAGE STANDARDS -NO DIVING SIGNAGE STANDARDS









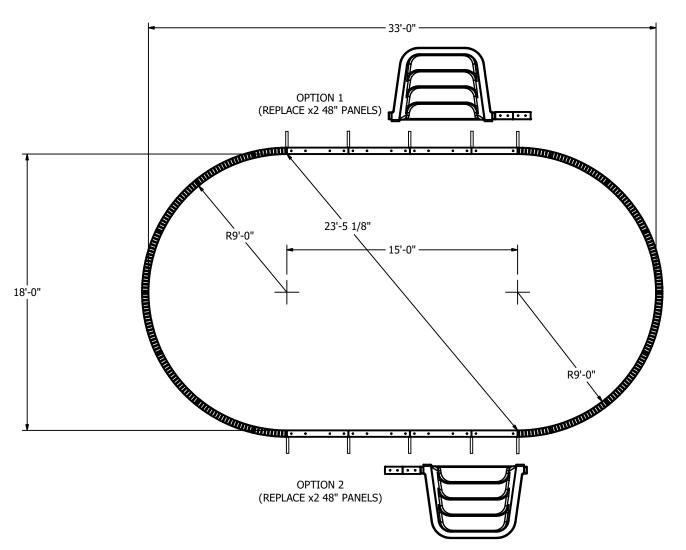




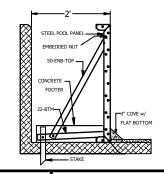
| STEEL WALL POOL SYSTEM |                  |                |                        |        |             |  |  |  |
|------------------------|------------------|----------------|------------------------|--------|-------------|--|--|--|
| 18' x 33' OVAL         |                  |                |                        |        |             |  |  |  |
| DWG #: GS-12297-DB     |                  | DATE: 8/3/2023 |                        | REV: - | PAGE 3 OF 4 |  |  |  |
| AREA (SqFt): 524.5     | PERIMETER: 86.5' |                | EST. VOL (US Gal): N/A |        |             |  |  |  |



K2FS-1833V6SB - BLUE K2FS-1833V6SG - GREY K2FS-1833V6SW - WHITE (KIT CONTAINS x2 SA3-1200-52 PANELS WHICH CAN BE USED IN COMBINATION TO ACCOMATED 6' STEP)



ST-1020ENB-52 (SIDE PROFILE)





DANGER: DIVING MAY RESULT IN SERIOUS INJURY OR DEATH.

Signage must be permanently attached around the perimeter of the pool.

This DOCUMENT IS FOR ILLUSTRATIVE PURPOSES ONLY.

Original Equipment Manufacturer makes only those representations which are stated in its written warranty. Any other representations, statements, or contracts made by the dealer/contractor to the customer regarding any components produced by the contractor in the construction methods illustrated here are suggestions and apply only to normal ground conditions. The remay be additional precautions and/or methods of construction. The responsibility of the contractor who is not an agent or employee of Original Equipment Manufacturer. The construction methods illustrated here are suggestions and apply only to normal ground conditions. This is to be determined by and is the responsibility of the contractor who is not an agent of the manufacturer of the component parts. Installation is to be done in accordance with all federal, state and local building codes, as well as AN.S.1/M.S.P.I., aggested standards. BOTTOM SPECIFICATIONS MUST MEET OR EXCEED AND/OR SLIDING EQUIPMENT ON RESIDENTIAL DIVING BOARDS AND IN ACCORDANCE WITH ALL APPLICABLE STATE AND LOCAL CODES AND REGULATIONS.





STEEL WALL POOL SYSTEM

18' x 33' OVAL

DATE: 8/3/2023 DWG #: GS-12297-DB REV: - PAGE 4 OF 4

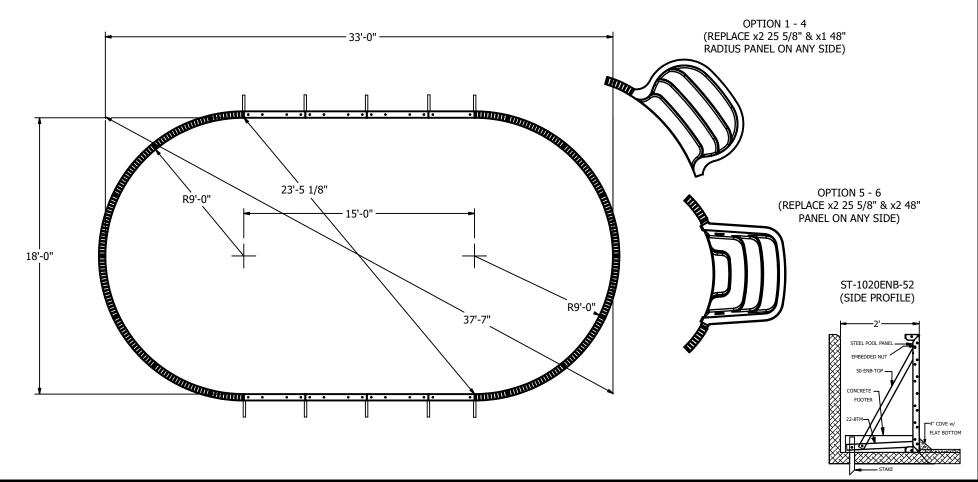
AREA (SqFt): 524.5 PERIMETER: 86.5' EST. VOL (US Gal): N/A

> K2FS-1833V6RB - BLUE K2FS-1833V6RG - GREY K2FS-1833V6RW - WHITE

(KIT CONTAINS x1 SA3F-2720R-52 PANEL WHICH CAN BE USED IN COMBINATION TO ACCOMATED 6'R STEP)



K2FS-1833V6RB-C - BLUE K2FS-1833V6RG-C - GREY K2FS-1833V6SW-C - WHITE (KIT CONTAINS x2 SA3F-3760R-52 PANEL WHICH CAN BE USED IN COMBINATION TO ACCOMATED 6'R STEP)





Inst DUDUMENT IS TO KELLOS IN TIME PURPOSES OWLY.

In priginal Equipment Manufacturer makes only those representations which are stated in its written warranty. Any other representations, statements, or contracts made by the dealer/contractor to the customer regarding any components produced yo Original Equipment Manufacturer are attributable to the dealer/contractor only. The dealer or contractor who sells or installs your pool is an independent of contractor and. In or an agent or mention the legislative or the produced of the point of first slope change. Different methods and precautions and/or method of constructions. This is to be determined by and to the point of first slope change. Different methods and precautions may be dictated by various ground conditions. This is to be determined by an of the responsibility of the contractor who is not a agent of the manufacturer of the component parts. Installation is to be done in accordance with all federal, state and local goods, as well as A.N.S.I.M.S.P.S.I.S. suggested standards. BOTTOM PECIFICATIONS WITS THET OR EXCEED In the contractor with a state of the point of first slope change. The produced with all federal, state and local goods, as well as A.N.S.I.M.S.P.S.I.S. suggested standards. BOTTOM PECIFICATIONS WITS THET OR EXCEED In the produced produced the produced produced by the Signage must be permanently attached around the permanently attached to the entire permanent of the pool, See instancians with signage must be permanently attached to the entire permanent of the pool, See instancians with signage must be permanently attached to the entire permanent of the pool, See instancians which are permanently attached to the entire permanent of the pool, See instancians which are permanently attached to the entire permanent of the pool, See instancians which are permanently attached to the entire permanent of the pool, See instancians which are permanently attached to the entire permanent of the pool, See instancians which are permanently attached to the entire permanent of the pool, See instancians which are permanently attached to the entire permanent of the pool, See instancians which are permanently attached to the entire permanent of the pool, See instancians which are permanently attached to the entire permanent of the pool, See instancians which are permanently attached to the entire permanent of the pool, See instancians which are permanently attached to the entire permanent of the pool, See instancians which are permanently attached to the entire permanent of the pool, See instancians which are permanently attached to the entire permanent of the pool, See instancians which are permanently attached to the entire permanent of the pool, See instancians which are permanently attached to the entire permanent of the pool, See instancians which are permanently attached to the permanently attached to the permanently attached to the permanently attached to the permanently attached



