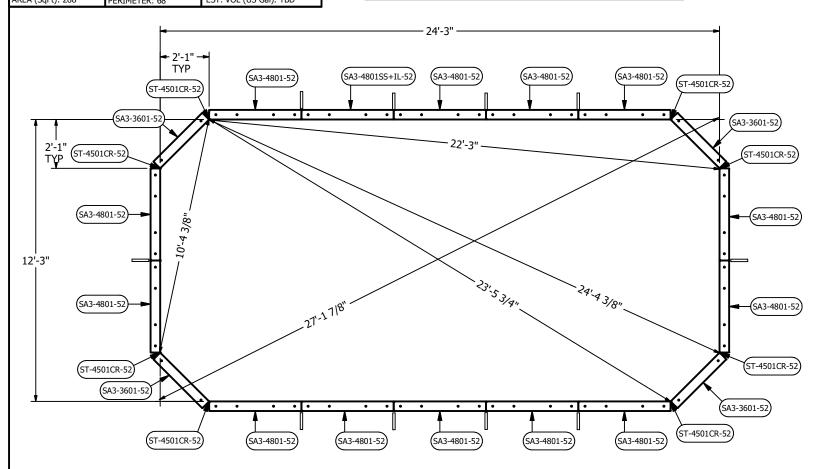
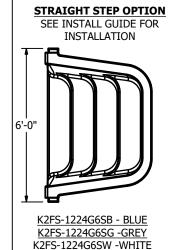
STEEL WALL POOL SYSTEM 12'-3" X 24'-3" GRECIAN DWG #: GS-9750-DB DATE: 8/3/2023 REV: -PAGE 1 OF 3 EST. VOL (US Gal): TBD AREA (SqFt): 288 PERIMETER: 68'

1224 GRECIAN INGROUND KIT





	BILL OF MA	ATERIALS
QTY	PART NUMBER	DESCRIPTION
4	SA3-3601-52	Stl Pnl 36" Plain (52" Tall) - 1 Rib
13	SA3-4801-52	Stl Pnl 48" Plain (52" Tall) - 1 Rib
1	SA3-4801SS+IL-52	Stl Pnl 48" Skim(1084)+Inlet Lft
		(52" Tall) - 1 Rib
8	ST-4501CR-52	Stl Pnl 45 Deg Corner - S/1 (52" Tall)

		BRACE / HARDWARE OPTIONS			
	QTY	PART NUMBER	DESCRIPTION		
\exists	10	ST-1020ENB-52	Stl Brc Embedded Nut Brace+Stake		
┪	36	ST-1012DK	Stl Brc Drive Stake (1 Piece)		
	1	HW-2005	Hdw Steel Grc/Rrd Kit		
l)	3	HW-2013	Hdw Steel Add-on Kit (3/8" Bolts-100, 3/8" Nuts-100)		

		COPING	
QTY	PART NUMBER	DESCRIPTION	
1	HW-2012	Hdw No-Diving Plate(7/Bag)	
1	HW-1007	Hdw 12x1" Tek Screws - 100/Box	
1	ATG-1001G	Alu Txt Clips - Grey - 15/Bag	
1	ATG-9606G	Alu Txt 8' Bull Std-Str Grey-6/Box	
1		Alu Txt 8' Bull Std-Str Grey-1/Box	
1	ATG-4508CRG	Alu Txt 45 Deg Bull Std-Cr Grey-8/Box	

THIS DOCUMENT IS FOR ILLUSTRATIVE PURPOSES ONLY.

Original Equipment Manufacturer are are supgestions which are stated in its written warranty. Any other representations, statements, or contracts made by the dealer/contractor to the customer regarding any components produced by Original Equipment Manufacturer are are supgestions and apply only to normal ground conditions. There may be additional precautions and/or methods of construction. The responsibility is the contractors -a safety line, with buoys, is to be permanently attached to the contractors -a. Installation is to be done in accordance with all federal, state and local building codes, as well as A.N.S.I.N.S.P.II.S. suggested standards. BOTTOM SPECIFICATIONS MUST MEET OR EXCEED AND/OR SLIDING BOARDS AND/OR SLIDING BOARDS AND/OR SLIDING EQUIPMENT ON RESIDENTIAL POOLS. If diving boards and/or sliding equipment is installed by the contractor, such diving boards and sliding equipment MUST BE INSTALLED WITHIN THE GUIDELINES ESTABLISHED BY ANSI/NSPI/ASPA RECOMMENDED STANDTARDS, AND IN ACCORDANCE WITH ALL APPLICABLE STATE AND LOCAL CODES AND REGULATIONS.



STEEL WALL POOL	SYSTEM		
12'-3" X 24'-3" (GRECIAN		
DWG #: GS-9750-DB DATE: 8/3/2023	REV: - PAGE 2 OF 3		
AREA (SqFt): 288 PERIMETER: 68'	EST. VOL (US Gal): TBD		
0'-4" 4'-2"	ST-4501CR-52 ST-4501CR-52 SA3-4801-52	24'-3" -52 SA3-4801-52 SA3-4	4801-52) ST-4501CR-52) SA3-3601-52 (ST-4501CR-52) SA3-4801-52
0'-4" - 3'-10" - 4'-2"	ST-4501CR-52 SA3-3601-52 ST-4501CR 4'-2" 3'-10"	52 (SA3-4801-52) (SA3-4801-52) (SA3-4801-52) (SA3-4801-52) (SA3-4801-52)	SA3-3601-52 ST-4501CR-52 ST-1020ENB-52 (SIDE PROFILE)
	0'-4"		STEEL POOL PANEL EMBEDDED NUT SO-ENB-TOP CONCRETE FOOTER 22-BTM FLAT BOTTOM



DANGER: DIVING MAY

RESULT IN SERIOUS

INJURY OR DEATH.

Signage must be permanantly attached be permanantly attached around the perimeter of the pool.

Signage must be permanantly attached to residually attached to the perimeter of the pool.

Signage must be permanantly attached to residually attached to the perimeter of the pool.

Signage must be permanantly attached to residually attached to the perimeter of the pool.

Signage must be permanantly attached to residually attached to residually attached to residually attached to the perimeter of the pool.

Signage must be permanantly attached to residually attach

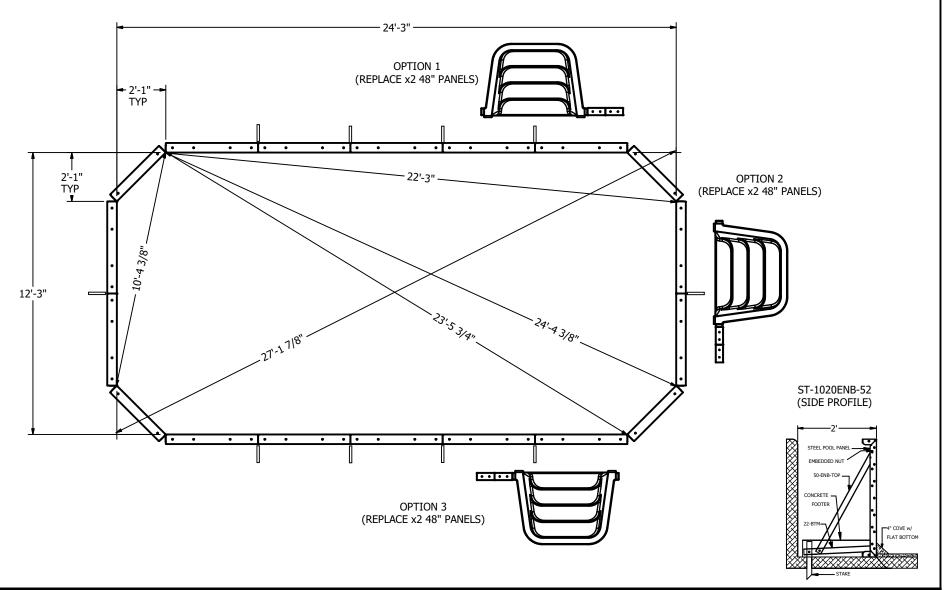




STEEL WALL POOL SYSTEM				
12'-3" X 24'-3" GRECIAN				
DWG #: GS-9750-DB	DATE: 8/3/2023	REV: -	PAGE 3 OF 3	
AREA (SqFt): 288	PERIMETER: 68'	EST. VOL (US Gal): TBD		



K2FS-1224G6SB - BLUE K2FS-1224G6SG - GREY K2FS-1224G6SW - WHITE (KIT CONTAINS x2 SA3-1200-52 PANELS WHICH CAN BE USED IN COMBINATION TO ACCOMATED 6' STEP)





THIS DOCUMENT IS FOR ILLUSTRATIVE PURPOSES ONLY.

Original Equipment Manufacturer analyses only those representations which are stated in its written warranty. Any other representations, statements, or contractor and is not an agent or employee of Original Equipment Manufacturer are attributable to the dealer/contractor only. The dealer or contractor who sells or installs your pool is an independant contractor and is not an agent or employee of Original Equipment Manufacturer are attributable to the dealer/contractor only. The dealer or contractor who sells or installs your pool is an independant contractor and is not an agent or employee of Original Equipment Manufacturer. The construction methods illustrated here are suggestions and apply only to normal ground conditions. There may be additional precautions and/or methods of construction. The responsibility is the contractor's -A safety line, with buoys, is to be permanently attached of the end of the pool of original Equipment Manufacturer or the construction. The responsibility is the contractor who is not an agent or employee of Original Equipment Manufacturer. The construction methods illustrated here are suggestions and apply only to normal ground conditions. This is to be determined to various ground conditions. This is to be determined to various ground conditions. This is to be determined to the contractor who is not an agent or employee of Original Equipment Manufacturer. The construction methods illustrated who is not an agent or employee of Original Equipment Manufacturer. The construction. The responsibility of the contractor who is not in adequated to the contractor who sells or installs your pool is an independant contractor and is not an agent or employee of Original Equipment Manufacturer. The construction. The responsibility is the contractor who is not in a section of the contractor who is not in a section of the contractor who is not in a contract or the contractor who is not in a contract or the contractor who is not in a contract or the c



