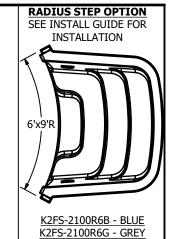
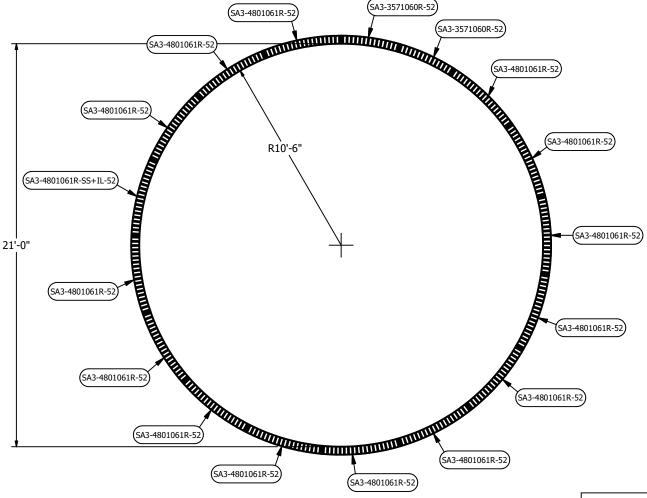
STEEL WALL POOL SYSTEM 21' ROUND DWG #: GS-9759-DB DATE: 8/3/2023 REV: - PAGE 1 OF 3 AREA (SqFt): 347 PERIMETER: 66 EST. VOL (US Gal): TBD

21 ROUND INGROUND KIT



K2FS-2100R6W- WHITE



						COPING		
BILL OF MATERIALS			BRACE / HARDWARE OPTIONS		QTY	PART NUMBER	DESCRIPTION	
			QTY	PART NUMBER	DESCRIPTION	1	HW-2012	Hdw No-Diving Plate(7/Bag)
QΤ	PART NUMBER	DESCRIPTION	1	HW-2002	Hdw Steel/Rrd Kit	1	HW-1007	Hdw 12x1" Tek Screws - 100/Box
2	SA3-3571060R-52	Stl Pnl 35 7/8" x 10'-6"R (52" Tall) - 1 Rib				1	ATG-1001G	Alu Txt Clips - Grey - 15/Bag
14	SA3-4801061R-52	Stl Pnl 48" x 10'-6"R (52" Tall)- 1 Rib	2	1HW-2013 I	Hdw Steel Add-on Kit (3/8"	2	ATG-961064RG	Alu Txt 8'x10'-6"R Bull Std-Grey-4/Box
1	SA3-4801061R-SS+IL-52	Stl Pnl 48" x 10'-6"R Skim(1084)+Inlet Left (52" Tall)-1 Rib			Bolts-100, 3/8" Nuts-100)	1	ATG-961061RG	Alu Txt 8'x10'-6"R Bull Std-Grey-1/Box

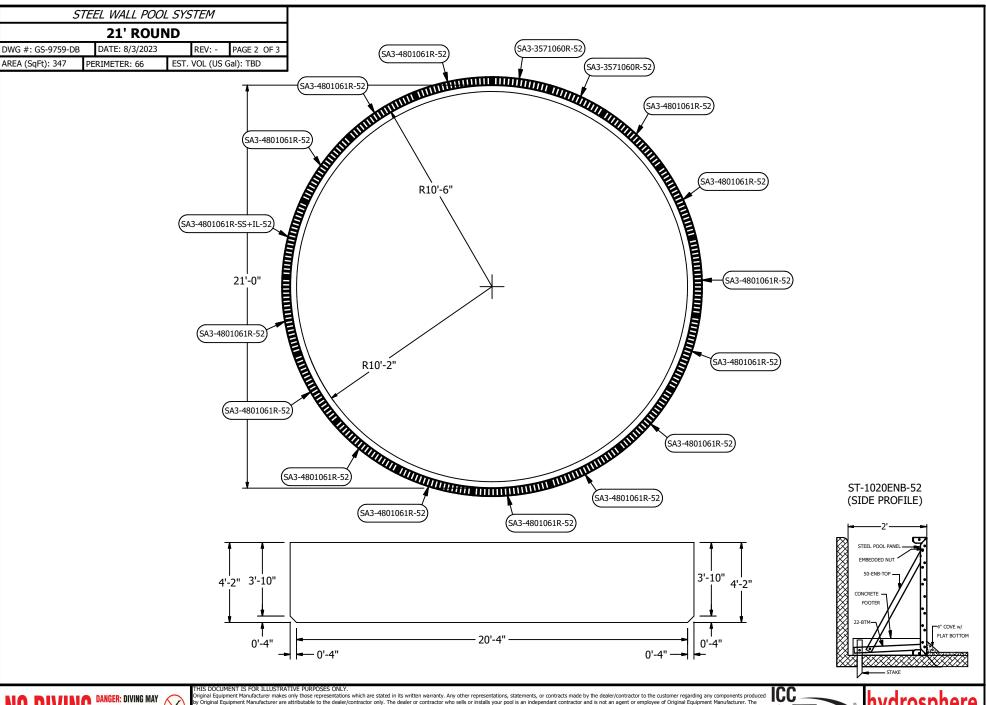
NO DIVING PRESULT IN SERIOUS INJURY OR DEATH.

Signage must be permanantly attached around the perimeter of the pool.

THIS DOCUMENT IS FOR ILLUSTRATIVE PURPOSES ONLY.

Original Equipment Manufacturer makes only those perpesentations which are stated in its written warranty. Any other representations, statements, or contracts made by the dealer/contractor to the customer regarding any components produced by Original Equipment Manufacturer are attributable to the dealer/contractor only. The dealer or contractor who sells or installs your pool is an independant contractor and is not an agent or employee of Original Equipment Manufacturer. The construction methods illustrated here are suggestions and apply only to normal ground conditions. There may be additionation methods of construction. The responsibility is the contractor's - As sfell, ine, with buosy, is to be permanently attached 1-0" to the shallow side of the point of first slope change. -Different methods and precautions may be dictated by various ground conditions. This is to be determined by and is the responsibility of the contractor who is not an agent of the manufacturer of the component parts. -Installation is to be done in accordance with all federal, state and building oodes, as well as A.N.S.I.N.S.P.I. suggested standards. -BOTTOM SPECIFICATIONS MUST MEET OR EXCEED AND SELVING SPECIFICATIONS SELVED STANDARDS -NO DIVING Signage must be permanently attached to the entire perimeter of the pool. See instructions with signage. -IT IS RECOMMENDED TO NOT INSTALL DIVING BOARDS AND AND ADDIVING SIGNAGE AND ADDIVING





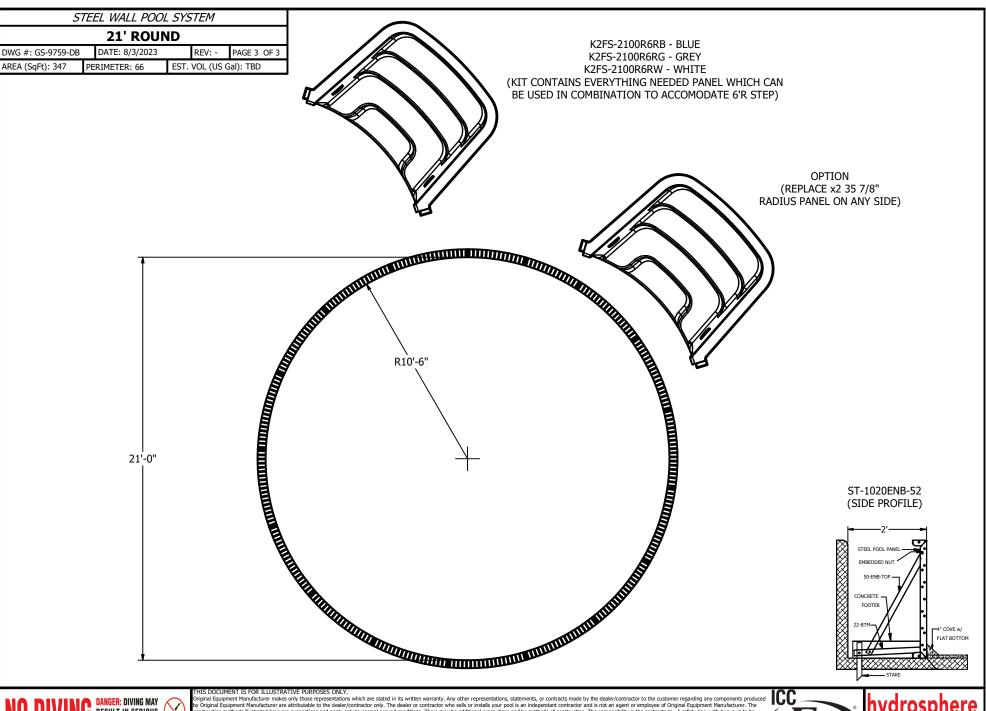
around the perimeter of the pool.

THIS DOCUMENT IS FOR ILLUSTRATIVE PURPOSES ONLY.

Original Equipment Manufacturer makes only those representations which are stated in its written warranty. Any other representations, statements, or contracts made by the dealer/contractor to the customer regarding any components produced by Original Equipment Manufacturer are attributable to the dealer/contractor only. The dealer or contractor who sells or installs your pool is an independent contractor and is not an agent or employee of Original Equipment Manufacturer. The contractor who sells or installs your pool is an independent contractor and is not an agent or employee of Original Equipment Manufacturer. The produced by Original Equipment Manufacturer are attributable to the dealer/contractor only. The dealer or contractor who sells or installs your pool is an independent contractor and is not an agent or employee of Original Equipment Manufacturer. The produced by Original Equipment Manufacturer. The produced by Original Equipment Manufacturer are attributable to the dealer/contractor only. The dealer or contractor who sells or installs your pool is an independent contractor. S. and self-in, lie, with buosy, is to be permanently attached 1-0" to the shallow side of the point of first slope change. -Different methods and precautions mady be dictated by various ground conditions. This is to be determined by and is the responsibility of the contractor who is not an agent part of the manufacturer. The produced by the permanently attached 1-0" to the shallow side of the point in first slope change. -Different methods and precautions mady be dictated by various ground conditions. This is to be determined in colar bluding occurs, such as Ass. J./.N.S.P.J./









THIS DOCUMENT IS FOR ILLUSTRATIVE PURPOSES ONLY.

Original Equipment Manufacturer makes only those representations which are stated in its written warranty. Any other representations, statements, or contracts made by the dealer/contractor to the customer regarding any components produced by Original Equipment Manufacturer are attributable to the dealer/contractor only. The dealer or contractor who sells or installs your pool is an independent contractor and is not an agent or employee of Original Equipment Manufacturer. The contractor who sells or installs your pool is an independent contractor and is not an agent or employee of Original Equipment Manufacturer. The produced by Original Equipment Manufacturer are attributable to the dealer/contractor only. The dealer or contractor who sells or installs your pool is an independent contractor and is not an agent or employee of Original Equipment Manufacturer. The produced by Original Equipment Manufacturer. The produced by Original Equipment Manufacturer are attributable to the dealer/contractor only. The dealer or contractor who sells or installs your pool is an independent contractor. S. and self-in, lie, with buosy, is to be permanently attached 1-0" to the shallow side of the point of first slope change. -Different methods and precautions mady be dictated by various ground conditions. This is to be determined by and is the responsibility of the contractor who is not an agent part of the manufacturer. The produced by the permanently attached 1-0" to the shallow side of the point in first slope change. -Different methods and precautions mady be dictated by various ground conditions. This is to be determined in colar bluding occurs, such as Ass. J./.N.S.P.J./



