

BILL OF MATERIALS				
QTY	PART NUMBER	DESCRIPTION		
2	SA3-3601-52	Stl Pnl 36" Plain (52" Tall) - 1 Rib		
5	SA3-4801-52	Stl Pnl 48" Plain (52" Tall) - 1 Rib		
1	SA3-4801DS+IL-52	Stl Pnl 48" DB Skim+Inlet Lft (52" Tall)-1 Rib		
4	SA3-255090R-52	Stl Pnl 25 5/8" x 9'R		
12	SA3-480091R-52	Stl Pnl 48" x 9'R (52" Tall) - 1 Rib		

BRACE / HARDWARE OPTIONS						
QTY	PART NUMBER	DESCRIPTION				
10	SA3-BTBRC-Z	Stl Brc Buttress Brace +Stake				
16	ST-1012DK	Stl Brc Drive Stake (1 Pc)				
1	HW-2002	Hdw Steel/Rrd Kit				
3	HW-2013	Hdw Steel Add-on Kit (3/8" Bolts-100, 3/8" Nuts-100)				

COPING					
QTY	PART NUMBER	DESCRIPTION			
	HW-2019	Hdw On Ground No-Diving Kit			
1		(7/bag) *Mandatory Safety Signage*			
1	HW-1007	Hdw 12x1" Tek Screws - 100/Box			
12	ATFC - 9601FCG	Alu Txt 8' F-Channel –			
12		Straight/Radius Grey - 1/Box			



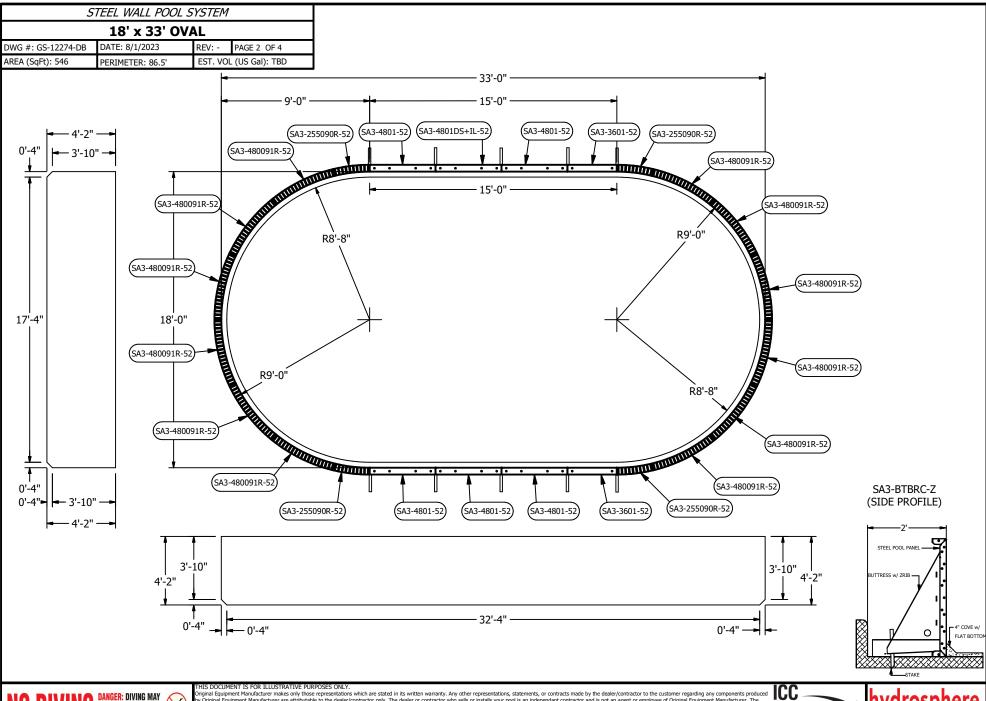
around the perimeter of the pool

THIS DOCUMENT IS FOR ILLUSTRATIVE PURPOSES ONLY.

Original Equipment Manufacturer makes only those perpesentations which are stated in its written warranty. Any other representations, statements, or contracts made by the dealer/contractor to the customer regarding any components produced by Original Equipment Manufacturer are attributable to the dealer/contractor only. The dealer or contractor who sells or installs your pool is an independant contractor and is not an agent or employee of Original Equipment Manufacturer. The construction methods illustrated here are suggestions and apply only to normal ground conditions. There may be additionation methods of construction. The responsibility is the contractor's - As sfell, ine, with buoys, is to be permanently attached 1-0" to the shallow side of the point of first slope change. -Different methods and precautions may be dictated by various ground conditions. This is to be determined by and is the responsibility of the contractor who is not an agent of the manufacturer of the component parts. -Installation is to be done in accordance with all federal, state and building oodes, as well as A.N.S.I.N.S.P.I. suggested standards. -BOTTOM SPECIFICATIONS MUST MEET OR EXCEED AND SELVING SPECIFICATIONS SELVING SPECIFICATIONS MUST MEET OR EXCEED AND SELVING SPECIFICATIONS SELVING SPECIFICATIONS. MUST MEET OR EXCEED AND SELVING SPECIFICATIONS.

AND/OR SLIDING EQUIPMENT ON RESIDENTIAL POOLS if diving boards and of selliding equipment is installed by the contractor, such diving opends and selliding equipment MUST BE INSTALLED WITHIN THE GUIDDLING SELVING AND SELVING SPECIFICATIONS.





DANGER: DIVING MAY RESULT IN SERIOUS INJURY OR DEATH.

Signage must be permanantly attached around the perimeter of the pool.

This DOCUMENT IS FOR ILLUSTRATIVE PURPOSES ONLY.

Original Equipment Manufacturer makes only those representations which are stated in its written warranty. Any other representations, statements, or contracts made by the dealer/contractor to the customer regarding any components produced by the contractor in the construction methods illustrated here are suggestions and apply only to normal ground conditions. The remay be additional precautions and/or methods of construction. The responsibility of the contractor who is not an agent or employee of Original Equipment Manufacturer. The construction methods illustrated here are suggestions and apply only to normal ground conditions. This is to be determined by and is the responsibility of the contractor who is not an agent of the manufacturer of the component parts. Installation is to be done in accordance with all federal, state and local building codes, as well as AN.S.1/M.S.P.1.2, as persons. PECOMMENDED STALL DIVING BOARDS AND/OR SLIDING EQUIPMENT ON RESIDENTIAL DIVING BOARDS AND/OR SLIDING EQUIPMENT ON RESIDENTIAL POOLS. If diving boards and/or sliding equipment is installed by the contractor, such diving boards and sliding equipment MUST BE INSTALLED WITHIN THE GUIDELINES ESTABLISHED BY ANSI/MSPI/ASPA RECOMMENDED STANDTARDS, AND IN ACCORDANCE WITH ALL APPLICABLE STATE AND LOCAL CODES AND REGULATIONS.

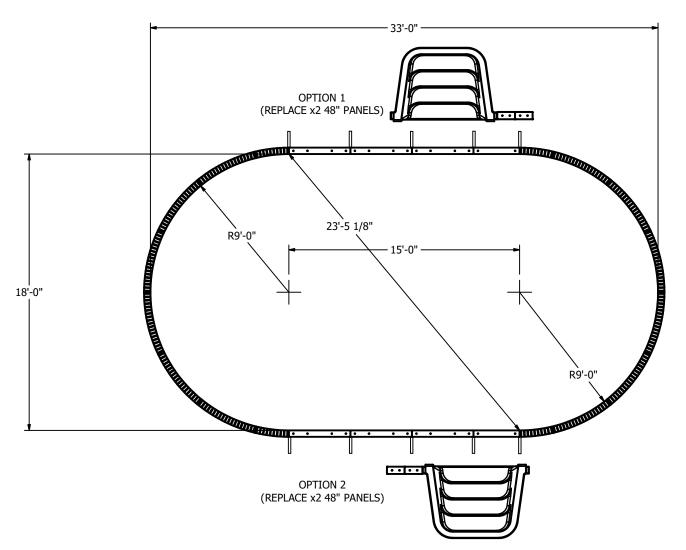




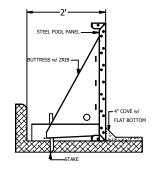
STEEL WALL POOL SYSTEM						
18' x 33' OVAL						
DWG #: GS-12274-DB	DATE: 8/1/2023	REV: -	PAGE 3 OF 4			
AREA (SqFt): 546	PERIMETER: 86.5'	EST. VOL	(US Gal): TBD			



K1FS-1833V6SB - BLUE K1FS-1833V6SG - GREY K1FS-1833V6SW - WHITE (KIT CONTAINS x2 SA3-1200-52 PANELS WHICH CAN BE USED IN COMBINATION TO ACCOMATED 6' STEP)







THIS DOCUMENT IS FOR ILLUSTRATIVE PURPOSES ONLY.

Original Equipment Manufacturer are are suggestions and apply only to normal ground conditions. There may be additional precautions and/or methods of construction. The responsibility is the contractor van dis not an agent or employee of Original Equipment Manufacturer. The construction methods illustrated here are suggestions and apply only to normal ground conditions. There may be additional precautions and/or methods of construction. The responsibility is the contractors'. A safety line, with buoys, is to be permanently attached to the ended of the point of first slope change. Original Equipment Manufacturer are as upgestions and apply only to normal ground conditions. This is to be determined or original Equipment Manufacturer. The construction methods illustrated here are suggestions and apply only to normal ground conditions. This is to be determined or original Equipment Manufacturer. The construction methods of construction. The responsibility is the contractor's -. A safety line, with buoys, is to be permanently attached to the ended so and precautions may be dictated by avaious ground conditions. This is to be determined or original Equipment Manufacturer. The construction methods illustrated and a permanently attached to the ended in storage or or installs your pool is an independant contractor and is not an agent or employee of Original Equipment Manufacturer. The constructions methods illustrated by and is the responsibility of the contractor who is not an agent or methods of construction. The responsibility is the contractor or a set of the pool of the pool is the responsibility of the contractor who is not an agent or employee of Original Equipment Manufacturer. The construction methods illustrated by and is the responsibility of the contractor or and is not an agent or employee of Original Equipment Manufacturer. The construction methods illustrated by and is the responsibility to the contractor or and is not an agent or employee of Original Equip

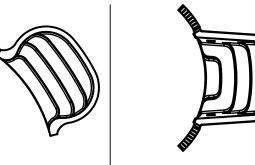




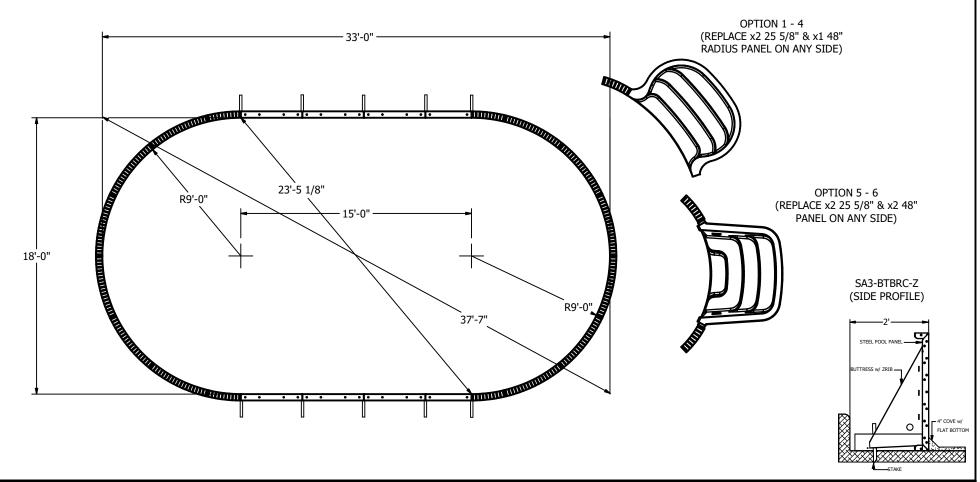
STEEL WALL POOL SYSTEM	
18' x 33' OVAL	

DWG #: GS-12274-DB DATE: 8/1/2023 PAGE 4 OF 4 AREA (SqFt): 546 PERIMETER: 86.5' EST. VOL (US Gal): TBD

> K1FS-1833V6RB - BLUE K1FS-1833V6RG - GREY K1FS-1833V6RW - WHITE (KIT CONTAINS x1 SA3F-2720R-52 PANEL WHICH CAN BE USED IN COMBINATION TO ACCOMATED 6'R STEP)



K1FS-1833V6RB-C - BLUE K1FS-1833V6RG-C - GREY K1FS-1833V6SW-C - WHITE (KIT CONTAINS x2 SA3F-3760R-52 PANEL WHICH CAN BE USED IN COMBINATION TO ACCOMATED 6'R STEP)





Inst DUDUMENT IS TO KELLOS IN TIME PURPOSES OWLY.

In priginal Equipment Manufacturer makes only those representations which are stated in its written warranty. Any other representations, statements, or contracts made by the dealer/contractor to the customer regarding any components produced yo Original Equipment Manufacturer are attributable to the dealer/contractor only. The dealer or contractor who sells or installs your pool is an independent of contractor and. In or an agent or mention the legislative or the produced of the point of first slope change. Different methods and percautions and/or method or constructions. This is to be determined by and of the point of first slope change. Different methods and precautions may be dictated by various ground conditions. This is to be determined by an of the responsibility of the contractor who is not a agent of the manufacturer of the component parts. Installation is to be done in accordance with all federal, state and local goods, as well as A.N.S.I.M.S.P.S.I.S. suggested standards. BOTTOM PECIFICATIONS WITS THET OR EXCEED In the contractor with all federal states and local goods, as well as A.N.S.I.M.S.P.S.I.S. suggested standards. BOTTOM PECIFICATIONS WITS THET OR EXCEED In the contractor with all federal states and local goods. Signage must be permanently attached around the permanently attached to the entire permanent of the pool, See instancians with signage must be permanently attached to the entire permanent of the pool, See instancians with signage must be permanently attached to the entire permanent of the pool, See instancians with signage must be permanently attached to the entire permanent of the pool, See instancians with signage must be permanently attached to the entire permanent of the pool, See instancians with signage must be permanently attached to the entire permanent of the pool, See instancians with signage must be permanently attached to the entire permanent of the pool, See instancians with signage must be permanently attached to the entire permanent of the pool, See instancians with signage must be permanently attached to the entire permanent of the pool, See instancians with signage must be permanently attached to the entire permanent of the pool, See instancians with signage. It is a support to the pool, See instancians with signage must be permanently attached to the entire permanent of the pool, See instancians with signage. It is a support to the pool, See instancians with signage. It is a support to the pool, See instancians with signage. It is a support to the pool, See instancians with signage. It is a support to the pool, See instancians with signage. It is a support to the pool, See instancians with signage. It is a support to the pool, See instancians with signage. It is a support to the pool, See instancians with signage. It is a support to the pool, See instancians with signage. It is a support to the pool, See instancians with signage. It is a support to the pool, See instancians with signage. It is a support to the



