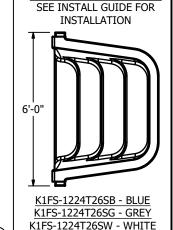
STEEL WALL POOL SYSTEM 12' x 24' RECTANGLE - 2'R DWG #: GS-13340-DB DATE: 8/2/2023 REV: - PAGE 1 OF 3

EST. VOL (US Gal): TBD

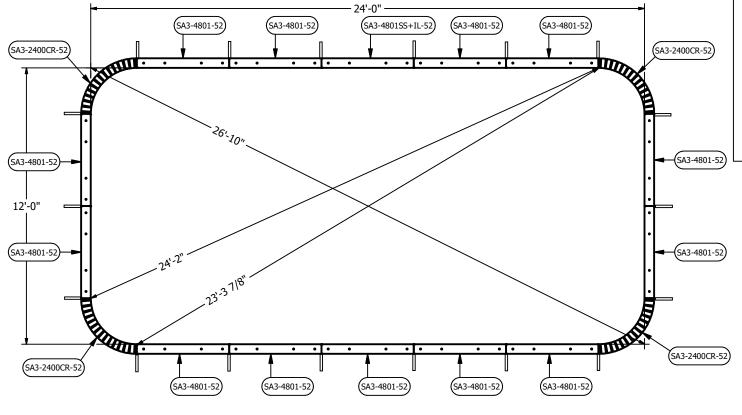
PERIMETER: 69'

AREA (SqFt): 285

1224 RECTANGLE SEMI INGROUND KIT



STRAIGHT STEP OPTION



BILL OF MATERIALS								
QTY	PART NUMBER	DESCRIPTION						
4	SA3-2400CR-52	Stl Pnl 2'R Corner(52" Tall)						
13	SA3-4801-52	Stl Pnl 48" Plain (52" Tall)						
1	SA3-4801DS+IL-52	Stl Pnl 48" DB Skim+Inlet Lft (52" Tall)-1 Rib						
THIS DOCUMENT IS FOR ILLUSTRATIVE PURPOSES ONLY.								

BRACE / HARDWARE OPTIONS							
QTY	PART NUMBER	DESCRIPTION					
18	SA3-BTBRC-Z	Stl Brc Buttress Brace+Stake					
28	ST-1012DK	Stl Brc Drive Stake (1 Piece)					
1	HW-2002	Hdw Steel/Rrd Kit					
2	HW-2013	Hdw Steel Add-on Kit (3/8" Bolts-100, 3/8" Nuts-100)					

COPING							
QTY	PART NUMBER	DESCRIPTION					
1	HW-2019	Hdw OnGround No-Diving Kit (7/Bag)					
		Mandatory Safety Signage					
1	HW-1007	Hdw 12x1" Tek Screws - 100/Box					
11	ATFC -	Alu Txt 8' F-Channel –					
	9601FCG	Straight/Radius Grey - 1/Box					

NO DIVING PANGER: DIVING MAY RESULT IN SERIOUS INJURY OR DEATH.

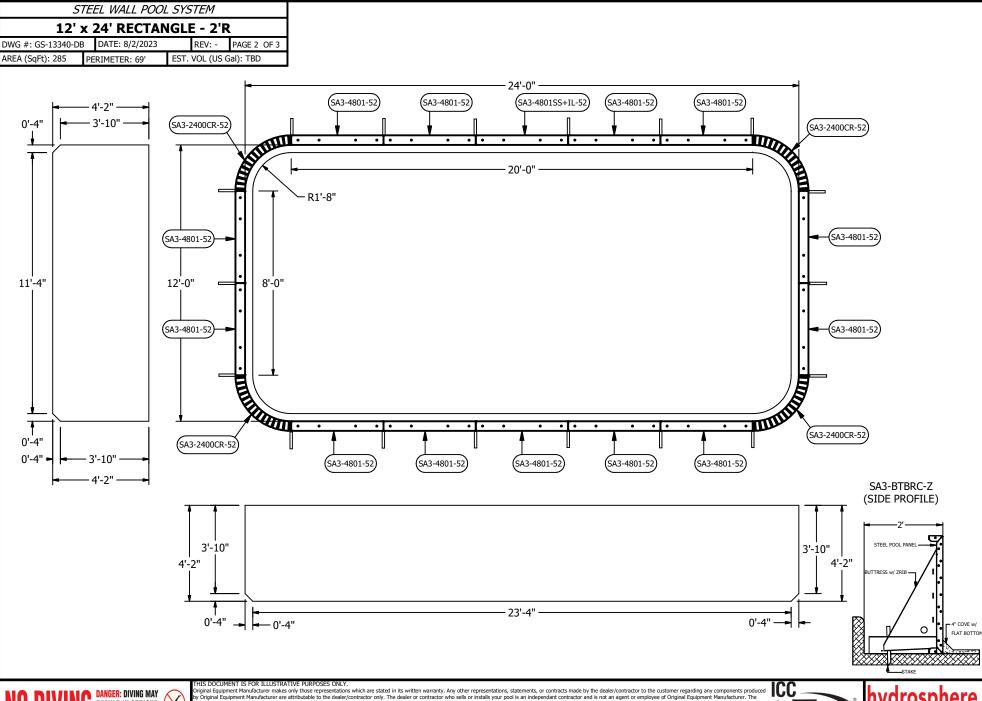
Signage must be permanantly attached

around the perimeter of the pool

THIS DOCUMENT IS FOR ILLUSTRATIVE PURPOSES ONLY.

Original Equipment Manufacturer makes only those representations which are stated in its written warranty. Any other representations, statements, or contracts made by the dealer/contractor to the customer regarding any components produced by Original Equipment Manufacturer are attributable to the dealer/contractor only. The dealer or contractor who sells or installs your pool is an independant contractor and is not an agent or employee of Original Equipment Manufacturer. The construction methods illustrated here are suggestions and apply only to normal ground conditions. There may be additional precautions and for methods of construction. The responsibility is the contractor's. As selecy line, with buosy, is to be permanently attacked it-0" to the shallow side of the point of first slope change. Officerer methods and precautions may be dictated by various ground conditions. This is to be determined by and is the responsibility of the contractor who is not an agent of the manufacturer of the component parts. Installation is to be done in accordance with all federal, state and local building codes, as well as A.N.S.I.N.S.P.I. suggested standards. -80TTIOM 5TO TON TINSTALL DIVINE BOARDS AND/OR SLIDINGE FORMINED STANDARDS-NO DIVINES signage must be permanently state-due to the entire perimeter of the pool. See instructions with signage. - IT IS RECOMMENDED TON TINSTALL DIVINE BOARDS AND/OR SLIDINGE FORMINES SETSIBLESHED BY ANSI/NSPI/ASSP RECOMMENDED STANDARDS, AND IN ACCORDANCE WITH ALL APPLICABLE STATE AND LOCAL CODES AND REGULATIONS.





DANGER: DIVING MAY RESULT IN SERIOUS INJURY OR DEATH.

Signage must be permanantly attached around the perimeter of the pool.

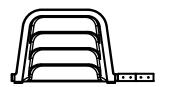
This DOCUMENT IS FOR ILLUSTRATIVE PURPOSES ONLY.

Original Equipment Manufacturer makes only those representations which are stated in its written warranty. Any other representations, statements, or contracts made by the dealer/contractor to the customer regarding any components produced by the contractor in the construction methods illustrated here are suggestions and apply only to normal ground conditions. The remay be additional precautions and/or methods of construction. The responsibility of the contractor who is not an agent or employee of Original Equipment Manufacturer. The construction methods illustrated here are suggestions and apply only to normal ground conditions. This is to be determined by and is the responsibility of the contractor who is not an agent of the manufacturer of the component parts. Installation is to be done in accordance with all federal, state and local building codes, as well as AN.S.1/M.S.P.I., aggested standards. BOTTOM SPECIFICATIONS MUST MEET OR EXCEED AND/OR SLIDING EQUIPMENT ON RESIDENTIAL DIVING BOARDS AND IN ACCORDANCE WITH ALL APPLICABLE STATE AND LOCAL CODES AND REGULATIONS.

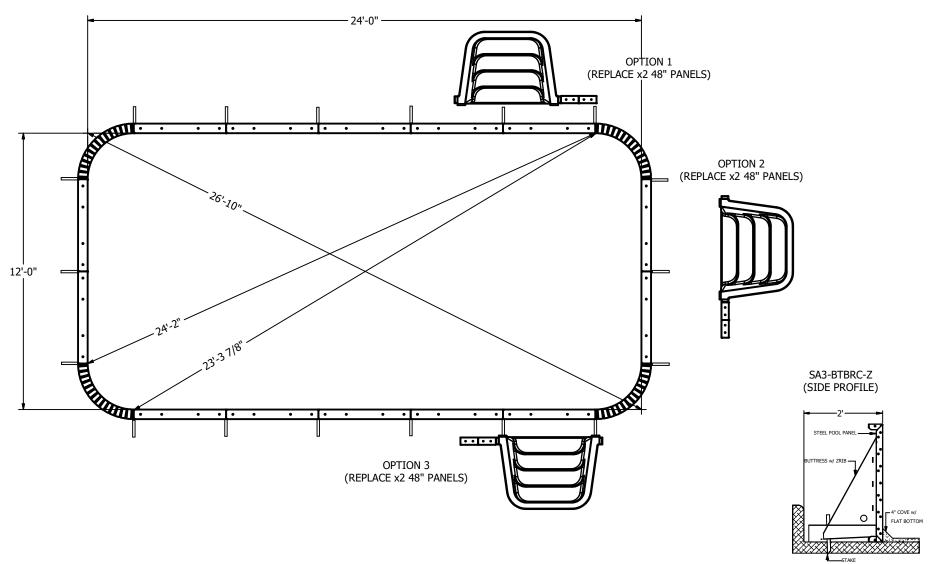




STEEL WALL POOL SYSTEM									
12' x 24' RECTANGLE - 2'R									
DWG #: GS-13340-DB		DATE: 8/2/2023		REV: -	PAGE 3 OF 3				
AREA (SqFt): 285	PERIMETER: 69'		EST. VOL (US Gal): TBD						
		l 							



K1FS-1224T26SB - BLUE K1FS-1224T26SG - GREY K1FS-1224T26SW - WHITE (KIT CONTAINS x2 SA3-1200-52 PANELS WHICH CAN BE USED IN COMBINATION TO ACCOMATED 6' STEP)





DANGER: DIVING MAY RESULT IN SERIOUS INJURY OR DEATH.

Signage must be permanently attached around the perimeter of the pool.

This DOCUMENT IS FOR ILLUSTRATIVE PURPOSES ONLY.

Original Equipment Manufacturer makes only those representations which are stated in its written warranty. Any other representations, statements, or contracts made by the dealer/contractor to the customer regarding any components produced by the contractor in the construction methods illustrated here are suggestions and apply only to normal ground conditions. The remay be additional precautions and/or methods of construction. The responsibility of the contractor who is not an agent or employee of Original Equipment Manufacturer. The construction methods illustrated here are suggestions and apply only to normal ground conditions. This is to be determined by and is the responsibility of the contractor who is not an agent of the manufacturer of the component parts. Installation is to be done in accordance with all federal, state and local building codes, as well as AN.S.1/M.S.P.I., aggested standards. BOTTOM SPECIFICATIONS MUST MEET OR EXCEED AND/OR SLIDING EQUIPMENT ON RESIDENTIAL DIVING BOARDS AND IN ACCORDANCE WITH ALL APPLICABLE STATE AND LOCAL CODES AND REGULATIONS.



