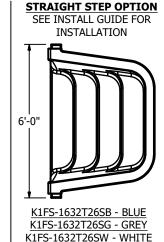
STEEL WALL POOL SYSTEM 16' X 32' RECTANGLE - 2'R DWG #: GS-13342-DB DATE: 8/2/2023 PAGE 1 OF 3

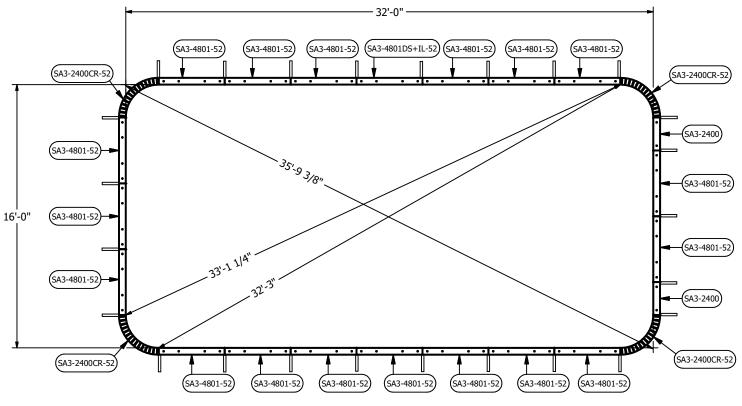
EST. VOL (US Gal): TBD

PERIMETER: 93'

AREA (SqFt): 509

1632 RECTANGLE SEMI INGROUND KIT





BILL OF MATERIALS				
QTY	PART NUMBER	DESCRIPTION		
2	SA3-2400	Stl Pnl 24" Plain (52" Tall)		
4	SA3-2400CR-52	Stl Pnl 2'R Corner(52" Tall)		
18	SA3-4801-52	Stl Pnl 48" Plain(52" Tall)		
1	SA3-4801DS+IL-52	Stl Pnl 48" DB Skim+Inlet Lft (52" Tall)-1 Rib		
		THIS DOCUMENT IS FOR ILLUSTRATIVE PURPOSES ONLY.		

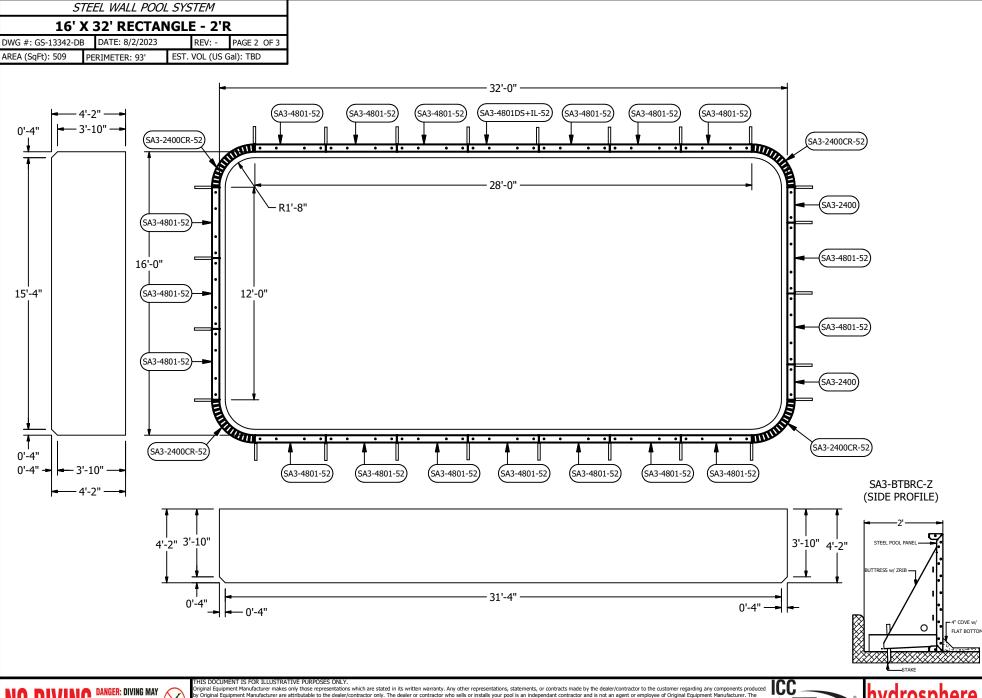
	BRACE / HARDWARE OPTIONS		
QTY	PART NUMBER	DESCRIPTION	
25	SA3-BTBRC-Z	Stl Brc Buttress Brace+Stake	
42	ST-1012DK	Stl Brc Drive Stake	
1	HW-2002	Hdw Steel/Rrd Kit	
3	HW-2013	Hdw Steel Add-on Kit (3/8" Bolts-100, 3/8" Nuts-100)	

COPING				
QTY	PART NUMBER	DESCRIPTION		
1	HW-2019	Hdw OnGround No-Diving Kit (7/Bag)		
		Mandatory Safety Signage		
1	HW-1007	Hdw 12x1" Tek Screws - 100/Box		
12	ATFC -	Alu Txt 8' F-Channel –		
	9601FCG	Straight/Radius Grey - 1/Box		

THIS DOCUMENT IS FOR ILLUSTRATIVE PURPOSES ONLY.

Original Equipment Manufacturer make only those perspectations which are stated in its written warranty. Any other representations, statements, or contracts made by the dealer/contractor to the customer regarding any components produced by Chiginal Equipment Manufacturer makes only those perspectations which are stated in its written warranty. Any other representations, statements, or contracts made by the dealer/contractor to the customer regarding any components produced by Chiginal Equipment Manufacturer and contractor and is not an agent or employee of Original Equipment Manufacturer. The contraction methods illustrated here are addressed to the state of the





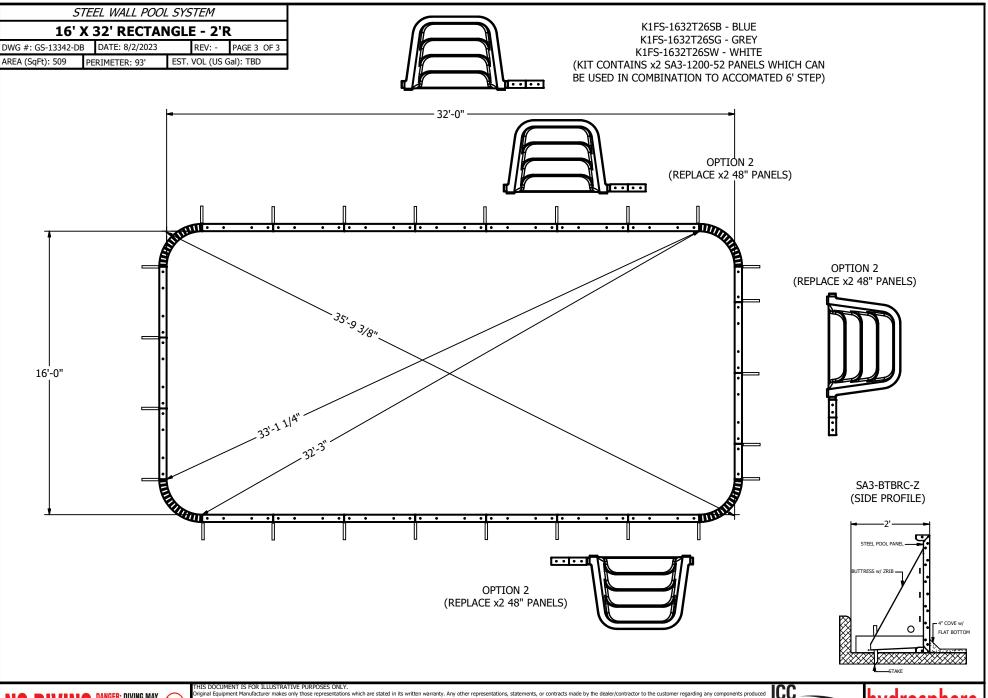


THIS DOCUMENT IS FOR ILLUSTRATIVE PURPOSES ONLY.

Original Equipment Manufacturer are are suggestions and apply only to normal ground conditions. There may be additional precautions and/or methods of construction. The responsibility is the contractor van dis not an agent or employee of Original Equipment Manufacturer. The construction methods illustrated here are suggestions and apply only to normal ground conditions. There may be additional precautions and/or methods of construction. The responsibility is the contractors'. A safety line, with buoys, is to be permanently attached to the ended of the point of first slope change. Original Equipment Manufacturer are as upgestions and apply only to normal ground conditions. This is to be determined or original Equipment Manufacturer. The construction methods illustrated here are suggestions and apply only to normal ground conditions. This is to be determined or original Equipment Manufacturer. The construction methods of construction. The responsibility is the contractor's -. A safety line, with buoys, is to be permanently attached to the ended so and precautions may be dictated by avaious ground conditions. This is to be determined or original Equipment Manufacturer. The construction methods illustrated and a permanently attached to the ended in storage or or installs your pool is an independant contractor and is not an agent or employee of Original Equipment Manufacturer. The constructions methods illustrated by and is the responsibility of the contractor who is not an agent or methods of construction. The responsibility is the contractor or a set of the pool of the pool is the responsibility of the contractor who is not an agent or employee of Original Equipment Manufacturer. The construction methods illustrated by and is the responsibility of the contractor or and is not an agent or employee of Original Equipment Manufacturer. The construction methods illustrated by and is the responsibility to the contractor or and is not an agent or employee of Original Equip









DANGER: DIVING MAY RESULT IN SERIOUS INJURY OR DEATH.

Signage must be permanently attached around the perimeter of the pool.

This DOCUMENT IS FOR ILLUSTRATIVE PURPOSES ONLY.

Original Equipment Manufacturer makes only those representations which are stated in its written warranty. Any other representations, statements, or contracts made by the dealer/contractor to the customer regarding any components produced by the contractor in the construction methods illustrated here are suggestions and apply only to normal ground conditions. The remay be additional precautions and/or methods of construction. The responsibility of the contractor who is not an agent or employee of Original Equipment Manufacturer. The construction methods illustrated here are suggestions and apply only to normal ground conditions. This is to be determined by and is the responsibility of the contractor who is not an agent of the manufacturer of the component parts. Installation is to be done in accordance with all federal, state and local building codes, as well as AN.S.1/M.S.P.1., as pegested standards. BOTTOM SPECIFICATIONS MUST MEET OR EXCEED AND/OR SLIDING EQUIPMENT ON RESIDENTIAL DIVING BOARDS AND/OR SLIDING EQUIPMENT ON RESIDENTIAL DIVING BOARDS AND/OR SLIDING EQUIPMENT ON RESIDENTIAL POOLS. If diving boards and/or sliding equipment is installed by the contractor, such diving boards and sliding equipment MUST BE INSTALLED WITHIN THE GUIDELINES ESTABLISHED BY ANSI/MSPI/ASPA RECOMMENDED STANDTARDS, AND IN ACCORDANCE WITH ALL APPLICABLE STATE AND LOCAL CODES AND REGULATIONS.



