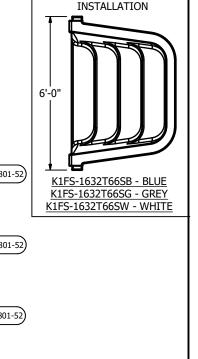


1632 RECTANGLE SEMI INGROUND KIT



STRAIGHT STEP OPTION

SEE INSTALL GUIDE FOR

| | 32'-0" | |
|---|---|---------------|
| (ST-0601SCR-52(4PLCS)) (ST-9001CR-52(4PLCS)) | SA3-4801-52 SA3-4801-52 SA3-4801-52 SA3-4801-52 SA3-4801-52 SA3-4801-52 SA3-4801-52 SA3-4801-52 |) |
| (SA3-4801-52) | | SA3-4801-52 |
| SA3-4801-52) | | (SA3-4801-52) |
| 16'-0" SA3-4801-52 | 35'.91/8" | SA3-4801-52 |
| (SA3-4801-52) | | SA3-4801-52 |
| (SA3-9052FC (x4)) | (SA3-4801-52) (SA3-4801-52) (SA3-4801-52) (SA3-4801-52) (SA3-4801-52) (SA3-4801-52) (SA3-4801-52) (SA3-4801-52) |) |
| | | |

| BILL OF MATERIALS | | | | |
|-------------------|------------------|--|--|--|
| QTY | PART NUMBER | DESCRIPTION | | |
| 23 | SA3-4801-52 | Stl Pnl 48" Plain (52" Tall) | | |
| 1 | SA3-4801DS+IL-52 | Stl Pnl 48" DB Skim+Inlet Lft (52" Tall)-1 Rib | | |
| 4 | SA3-9052FC | Stl Pnl 90 Degree (52" Wall) Feature Cap S/1 | | |
| 4 | ST-0601SCR-52 | Stl Pnl 6"R Corner - S/1 (52" Tall) | | |
| 4 | ST-9001CR-52 | Stl Pnl 90 Deg Corner - S/1 (52" Tall) | | |

| | BRACE / HARDWARE OPTIONS | | |
|-----|--------------------------|---|--|
| QTY | PART NUMBER | DESCRIPTION | |
| 20 | SA3-BTBRC-Z | Stl Brc Buttress Brace+Stake | |
| 48 | ST-1012DK | Stl Brc Drive Stake | |
| 1 | HW-2002 | Hdw Steel/Rrd Kit | |
| 4 | HW-2013 | Hdw Steel Add-on Kit (3/8" Bolts-100, 3/8" Nuts-100) | |

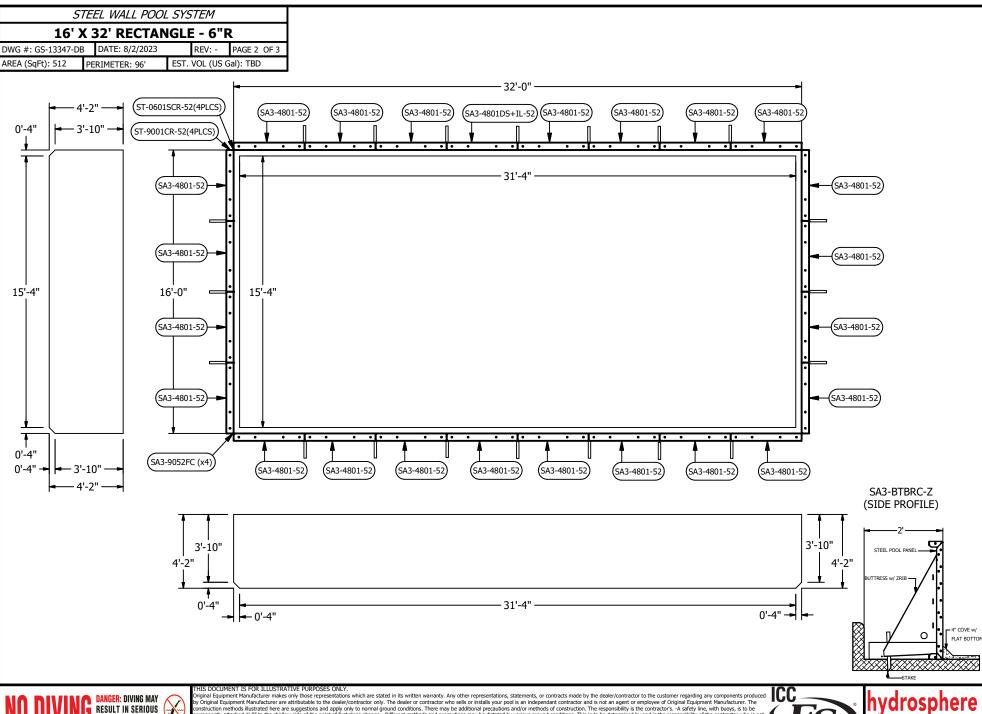
| I | COPING | | | | |
|----|--------|-------------|------------------------------------|--|--|
| Ī | QTY | PART NUMBER | DESCRIPTION | | |
| Ī | - | HW-2019 | Hdw OnGround No-Diving Kit (7/Bag) | | |
| 1 | 1 | | *Mandatory Safety Signage* | | |
| | 1 | HW-1007 | Hdw 12x1" Tek Screws - 100/Box | | |
| I | 12 | ATFC - | Alu Txt 8' F-Channel – | | |
| 12 | 12 | 9601FCG | Straight/Radius Grey - 1/Box | | |
| - | 100 | | | | |



THIS DOCUMENT IS FOR ILLUSTRATIVE PURPOSES ONLY.

Original Equipment Manufacturer makes only those expressentations which are stated in its written warranty. Any other representations, statements, or contracts made by the dealer/contractor to the customer regarding any components produced by Original Equipment Manufacturer are attributable to the dealer/contractor only. The dealer or contractor who sells or installs your pool is an independant contractor and is not an agent or employee of Original Equipment Manufacturer. The your pool is in independant contractor and is not an agent or employee of Original Equipment Manufacturer. The remay be additional precurations and/or methods of construction. The responsibility of the contractor's As a ARSI, IAN, SPI, Lay and its the responsibility of the contractor who is not permanently attached 1-0° to the shallow side of the point of first slope change. Different methods and precautions may be dictated by various ground conditions. This is to be determined by and is the responsibility of the contractor who is not permanently attached 1-0° to the shallow side of the point of first slope change. Different methods and precautions may be dictated by various ground conditions. This is to be determined by and its the responsibility of the contractor who is not permanently attached 1-0° to the shallow side of the point of first slope change. Different methods and precautions may be dictated by various ground conditions. This is to be determined by and its the responsibility of the contractor who is not permanently attached 1-0° to the shallow side of the point of first slope change. Different methods and precautions may be dictated by various ground conditions. This is to be determined by and its the responsibility of the contractor who is not permanently attached 1-0° to the shallow side of the point of first slope change. Different methods and precautions may be dictated by various ground conditions. This is to be determined by and its three responsibility of the contractor





DANGER: DIVING MAY RESULT IN SERIOUS INJURY OR DEATH.

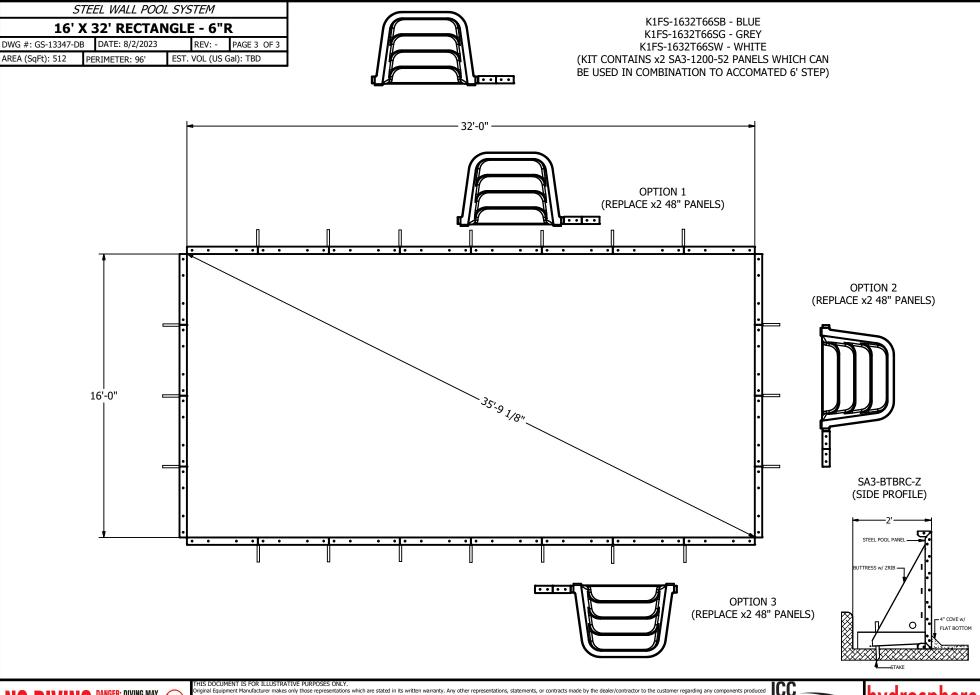
Signage must be permanantly attached around the perimeter of the pool.

This DOCUMENT IS FOR ILLUSTRATIVE PURPOSES ONLY.

Original Equipment Manufacturer makes only those representations which are stated in its written warranty. Any other representations, statements, or contracts made by the dealer/contractor to the customer regarding any components produced by the contractor in the construction methods illustrated here are suggestions and apply only to normal ground conditions. The remay be additional precautions and/or methods of construction. The responsibility of the contractor who is not an agent or employee of Original Equipment Manufacturer. The construction methods illustrated here are suggestions and apply only to normal ground conditions. This is to be determined by and is the responsibility of the contractor who is not an agent of the manufacturer of the component parts. Installation is to be done in accordance with all federal, state and local building codes, as well as AN.S.1/M.S.P.1.2, as persons. PECOMMENDED STALL DIVING BOARDS AND/OR SLIDING EQUIPMENT ON RESIDENTIAL DIVING BOARDS AND/OR SLIDING EQUIPMENT ON RESIDENTIAL POOLS. If diving boards and/or sliding equipment is installed by the contractor, such diving boards and sliding equipment MUST BE INSTALLED WITHIN THE GUIDELINES ESTABLISHED BY ANSI/MSP1/ASPA RECOMMENDED STANDTARDS, AND IN ACCORDANCE WITH ALL APPLICABLE STATE AND LOCAL CODES AND REGULATIONS.









DANGER: DIVING MAY RESULT IN SERIOUS INJURY OR DEATH.

Signage must be permanantly attached around the perimeter of the pool.

This DOCUMENT IS FOR ILLUSTRATIVE PURPOSES ONLY.

Original Equipment Manufacturer makes only those representations which are stated in its written warranty. Any other representations, statements, or contracts made by the dealer/contractor to the customer regarding any components produced by the contractor in the construction methods illustrated here are suggestions and apply only to normal ground conditions. The remay be additional precautions and/or methods of construction. The responsibility of the contractor who is not an agent or employee of Original Equipment Manufacturer. The construction methods illustrated here are suggestions and apply only to normal ground conditions. This is to be determined by and is the responsibility of the contractor who is not an agent of the manufacturer of the component parts. Installation is to be done in accordance with all federal, state and local building codes, as well as AN.S.1/M.S.P.1., as pegested standards. BOTTOM SPECIFICATIONS MUST MEET OR EXCEED AND/OR SLIDING EQUIPMENT ON RESIDENTIAL DIVING BOARDS AND/OR SLIDING EQUIPMENT ON RESIDENTIAL DIVING BOARDS AND/OR SLIDING EQUIPMENT ON RESIDENTIAL POOLS. If diving boards and/or sliding equipment is installed by the contractor, such diving boards and sliding equipment MUST BE INSTALLED WITHIN THE GUIDELINES ESTABLISHED BY ANSI/MSPI/ASPA RECOMMENDED STANDTARDS, AND IN ACCORDANCE WITH ALL APPLICABLE STATE AND LOCAL CODES AND REGULATIONS.



