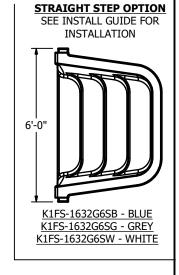
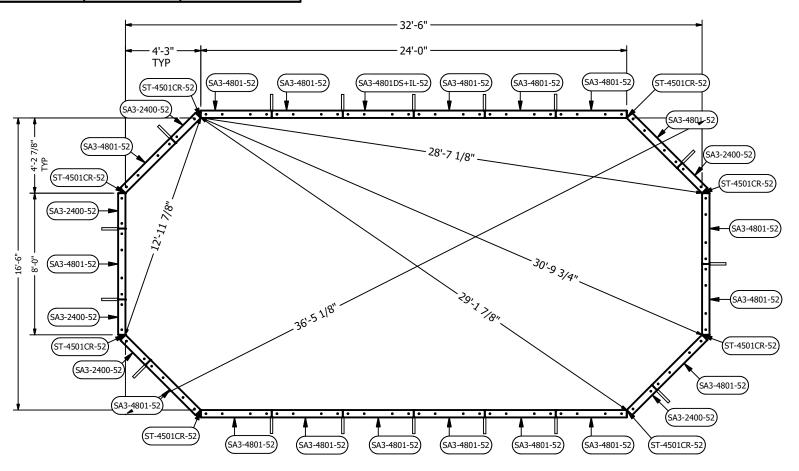
STEEL WALL POOL SYSTEM 16'-6" X 32'-6" GRECIAN DWG #: GS-9740-DB DATE: 8/2/2023 REV: - PAGE 1 OF 3 EST. VOL (US Gal): TBD AREA (SqFt): 500 PERIMETER: 88'

1632 GRECIAN SEMI INGROUND KIT





BILL OF MATERIALS							
QTY	PART NUMBER	DESCRIPTION					
6	SA3-2400-52	Stl Pnl 24" Plain (52" Tall)					
18	SA3-4801-52	Stl Pnl 48" Plain (52" Tall)-1 Rib					
1	SA3-4801DS+IL-52	Stl Pnl 48" DB Skim+Inlet Lft (52" Tall)-1 Rib					
8	ST-4501CR-52	Stl Pnl 45 Deg Corner - S/1 (52" Tall)					

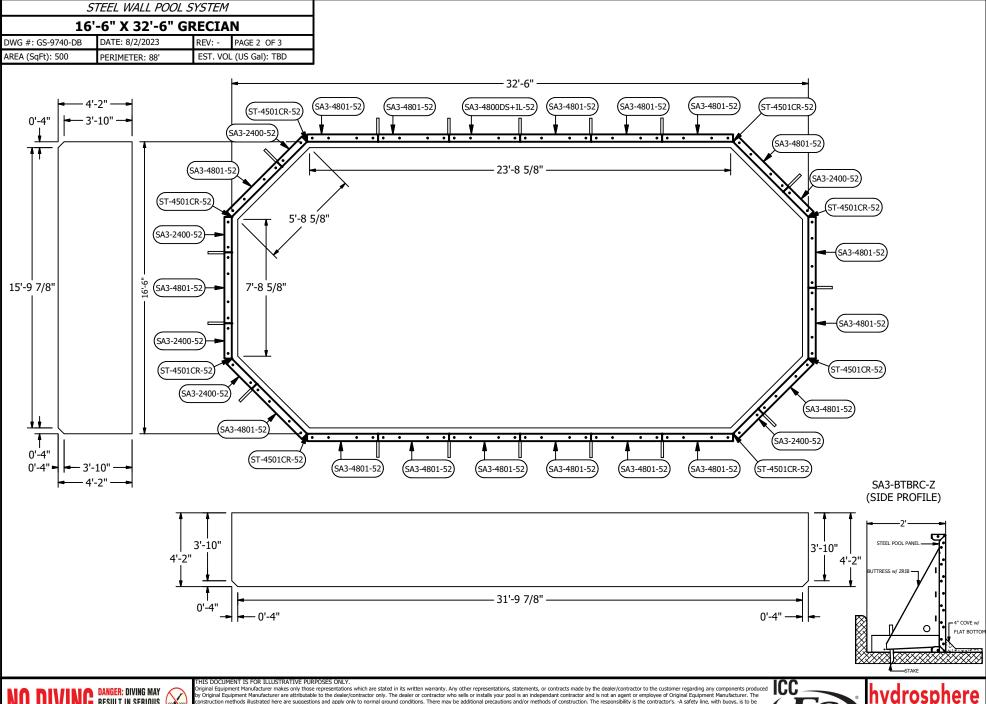
	BRACE / HARDWARE OPTIONS							
1	QTY	PART NUMBER	DESCRIPTION					
	17	SA3-BTBRC-Z	Stl Brc Buttress Brace+ Stake					
	50	ST-1012DK	Stl Brc Drive Stake (1 Piece)					
	1	HW-2005	Hdw Steel Grc/Rrd Kit					
	5	HW-2013	Hdw Steel Add-on Kit (3/8" Bolts-100, 3/8" Nuts-100)					

COPING							
QTY	Y PART NUMBER DESCRIPTION						
	HW-2019	Hdw On Ground No-Diving Kit					
1		(7/bag) *Mandatory Safety					
		Signage*					
-	HW-1007	Hdw 12x1" Tek Screws -					
1		100/Box					
11	ATFC -	Alu Txt 8' F-Channel –					
11	9601FCG	Straight/Radius Grey - 1/Box					

THIS DOCUMENT IS FOR ILLUSTRATIVE PURPOSES ONLY.

Original Equipment Manufacturer makes only those representations, which are stated in its written warranty. Any other representations, statements, or contracts made by the dealer/contractor on the customer regarding any components produced by Original Equipment Manufacturer are attributable to the dealer/contractor only. The dealer or contractor who sells or installs your pool is an independant contractor and is not an agent or employee of Original Equipment Manufacturer are attributable to the dealer/contractor only. The dealer or contractor who sells or installs your pool is an independant contractor and is not an agent or employee of Original Equipment Manufacturer. The construction methods illustrated here are suggestions and apply only to normal ground conditions. This is to be determined understand the periment of the contractors and poly only to normal ground conditions. The may be additional precautions and/or methods of construction. The responsibility is the contractors who is not an agent or employee of Original Equipment Manufacturer. The construction methods illustrated who is not be dealer/contractor who is not to the contractor of the contractor of the post of the installation of the periment of the contractor who is not in agent of the manufacturer of the component parts. Installation is to be done in accordance with all federal, state and local building codes, as well as A.N.S.I.N.S.P.I. as guested standards. BeOTON MIST MEET OR EXCEED AND/OR SILIJUS.P.I.A.P.P.P.R.ECOMMENDED TO NOT INSTALL DIVING GDARDS and polymost and poly





DANGER: DIVING MAY RESULT IN SERIOUS INJURY OR DEATH.

Signage must be permanantly attached around the perimeter of the pool.

This DOCUMENT IS FOR ILLUSTRATIVE PURPOSES ONLY.

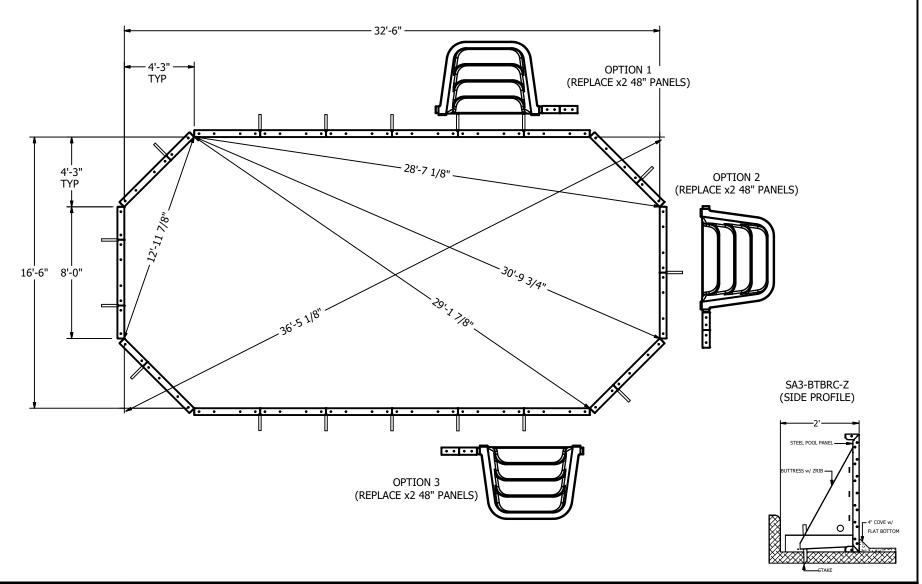
Original Equipment Manufacturer makes only those representations which are stated in its written warranty. Any other representations, statements, or contracts made by the dealer/contractor to the customer regarding any components produced by the contractor in the construction methods illustrated here are suggestions and apply only to normal ground conditions. The remay be additional precautions and/or methods of construction. The responsibility of the contractor who is not an agent or employee of Original Equipment Manufacturer. The construction methods illustrated here are suggestions and apply only to normal ground conditions. This is to be determined by and is the responsibility of the contractor who is not an agent of the manufacturer of the component parts. Installation is to be done in accordance with all federal, state and local building codes, as well as AN.S.I./N.S.P.I. suggested standards. BOTTOM SPECIFICATIONS MUST MEET OR EXCEED AND/OR SLIDING EQUIPMENT ON RESIDENTIAL DIVING BOARDS AND/OR SLIDING EQUIPMENT ON RESIDENTIAL POOLS. If diving boards and/or sliding equipment is installed by the contractor, such diving boards and sliding equipment MUST BE INSTALLED WITHIN THE GUIDELINES ESTABLISHED BY ANSI/NSPI/ASPA RECOMMENDED STANDTARDS, AND IN ACCORDANCE WITH ALL APPLICABLE STATE AND LOCAL CODES AND REGULATIONS.





STEEL WALL POOL SYSTEM							
16'-6" X 32'-6" GRECIAN							
DWG #: GS-9740-DB	DATE: 8/2/2023	REV: -	PAGE 3 OF 3	$\Box B$		- AN I	
AREA (SqFt): 500	PERIMETER: 88'	EST. VOL (US Gal): TBD				— 411	1
				\mathbb{Z}			<u> </u>

K1FS-1632G6SB - BLUE K1FS-1632G6SG - GREY K1FS-1632G6SW - WHITE (KIT CONTAINS x2 SA3-1200-52 PANELS WHICH CAN BE USED IN COMBINATION TO ACCOMATED 6' STEP)





THIS DOCUMENT IS FOR ILLUSTRATIVE PURPOSES ONLY.

Original Equipment Manufacturer analyses only those representations which are stated in its written warranty. Any other representations, statements, or contractor and is not an agent or employee of Original Equipment Manufacturer are tributable to the dealer/contractor only. The dealer or contractor who sells or installs your pool is an independant contractor and is not an agent or employee of Original Equipment Manufacturer are attributable to the dealer/contractor only. The dealer or contractor who sells or installs your pool is an independant contractor and is not an agent or employee of Original Equipment Manufacturer. The construction methods illustrated here are suggestions and apply only to normal ground conditions. This is to be determined to be used to the point of first stope change. Offirent methods and precautions may be dictated by various ground conditions. This is to be determined to be used to the point of first stope change. Offirent methods were presentations, statements, or contractor and is not an agent or employee of Original Equipment Manufacturer. The construction methods illustrated here are suggestions and apply only to normal ground conditions. This is to be determined to various ground conditions. This is to be determined to the contractor who is not an agent or employee of Original Equipment Manufacturer. The construction methods illustrated who here are suggestions and apply only to normal ground conditions. This is to be determined to the contractor who is not an agent or employee of Original Equipment Manufacturer. The construction. The responsibility of the contractor who is not an agent or employee of Original Equipment Manufacturer. The construction methods illustrated by various ground conditions. This is to be determined to the contractor who is not an agent or employee of Original Equipment Manufacturer or the construction. The responsibility the contractor and is not an agent or employee of Original Equipment Manufacturer. T



