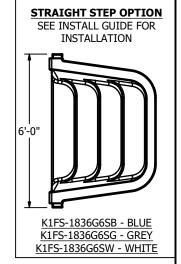
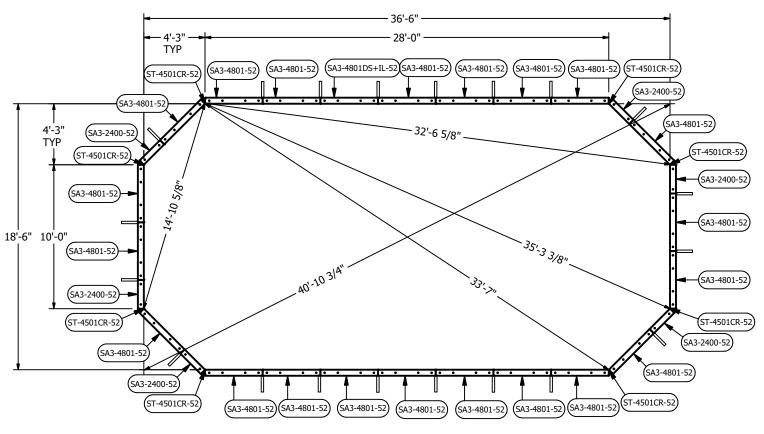
STEEL WALL POOL SYSTEM				
18'-6" X 36'-6" GRECIAN				
DWG #: GS-9741-DB	DATE: 8/2/2023	REV: -	PAGE 1 OF 3	
AREA (SqFt): 639	PERIMETER: 100'	EST. VOL	(US Gal): TBD	

1836 GRECIAN SEMI INGROUND KIT





BILL OF MATERIALS				
QTY	PART NUMBER	DESCRIPTION		
6	SA3-2400-52	Stl Pnl 24" Plain (52" Tall)		
21	SA3-4801-52	Stl Pnl 48" Plain (52" Tall)- 1 Rib		
1	SA3-4801DS+IL-52	Stl Pnl 48" DB Skim+Inlet Lft (52" Tall)-1 Rib		
8	ST-4501CR-52	Stl Pnl 45 Deg Corner - S/1 (52" Tall)		

╛	BRACE / HARDWARE OPTIONS				
╛	QTY	PART NUMBER	DESCRIPTION		
4	20	SA3-BTBRC-Z	Stl Brc Buttress Brace + Stake		
4	56	ST-1012DK	Stl Brc Drive Stake (1 Piece)		
-	1	HW-2005	Hdw Steel Grc/Rrd Kit		
╛	_	HW-2013	Hdw Steel Add-on Kit (3/8"		
	٥	HW-2013	Bolts-100, 3/8" Nuts-100)		

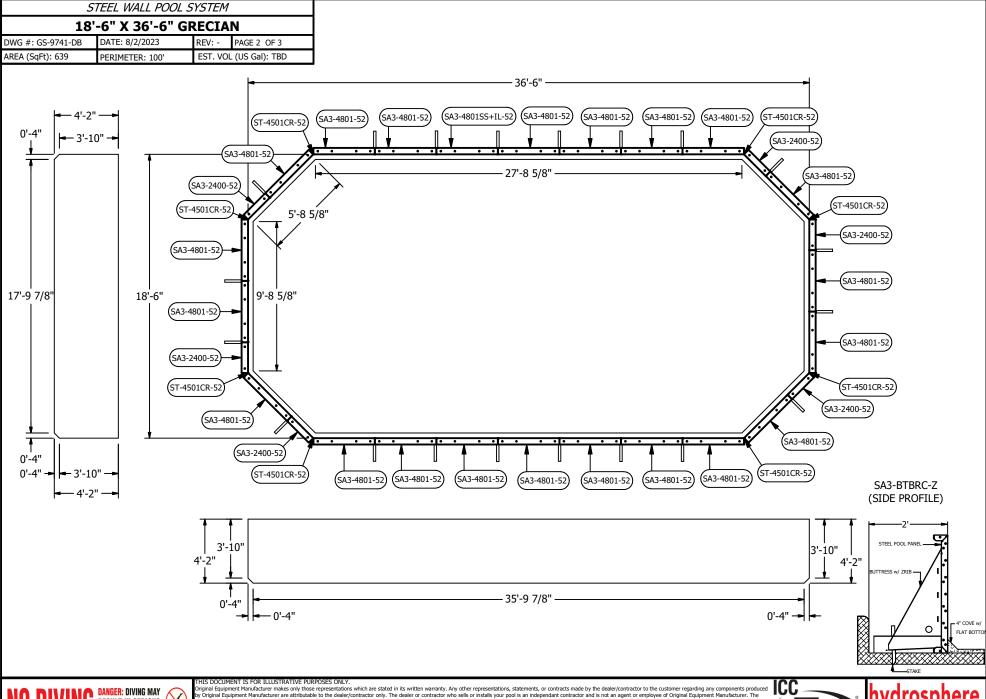
	QTY	PART NUMBE	DESCRIPTION	
\neg			Hdw On Ground No-Diving Kit	
-	1	HW-2019	(7/bag) *Mandatory Safety	
_			Signage*	
9	1	HW-1007	Hdw 12x1" Tek Screws - 100/Box	
	13	ATFC - 9601FCG	Alu Txt 8' F-Channel – Straight/Radius Grey - 1/Box	

COPING

THIS DOCUMENT IS FOR ILLUSTRATIVE PURPOSES ONLY.

Original Equipment Manufacturer are set attributable to the dealer/contractor who sells or installs your pool is an independant contractor and is not an agent or employee of Original Equipment Manufacturer. The construction methods illustrated here are suggestions and apply only to normal ground conditions. There may be additional precautions and/or methods of construction. The responsibility is the contractors'. A safety line, with buoys, is to be permanently attached to the ended of the point of first slope change. Original Equipment Manufacturer are are suggestions and apply only to normal ground conditions. There may be additional precautions and/or methods of construction. The responsibility is the contractors'. A safety line, with buoys, is to be permanently attached to the component parts of the point of the international conditions. The manufacturer of the construction methods illustrated to the contractors, and apply only to normal ground conditions. This is to be determined or of the point of the manufacturer of the component parts. Installation is to be done in accordance with all federal, state and local building codes, as well as A.N.S.I.N.S.P.II.S. suggested standards. BOTTOM SPECIFICATIONS MUST MEET OR EXCEED NATIONS FULLY SPECIALS PRECOMMENDED TANDARDES. "NO DIVIN'S Signage must be permanently attached to the entire permitter of the pool. See installed by the contractor, such diving boards and sliding equipment MUST BE INSTALLED WITHIN THE GUIDELINES ESTABLISHED BY ANSI/NSPI/ASPA RECOMMENDED STANDTARDS, AND IN ACCORDANCE WITH ALL APPLICABLE STATE AND LOCAL CODES AND REGULATIONS.





DANGER: DIVING MAY RESULT IN SERIOUS INJURY OR DEATH.

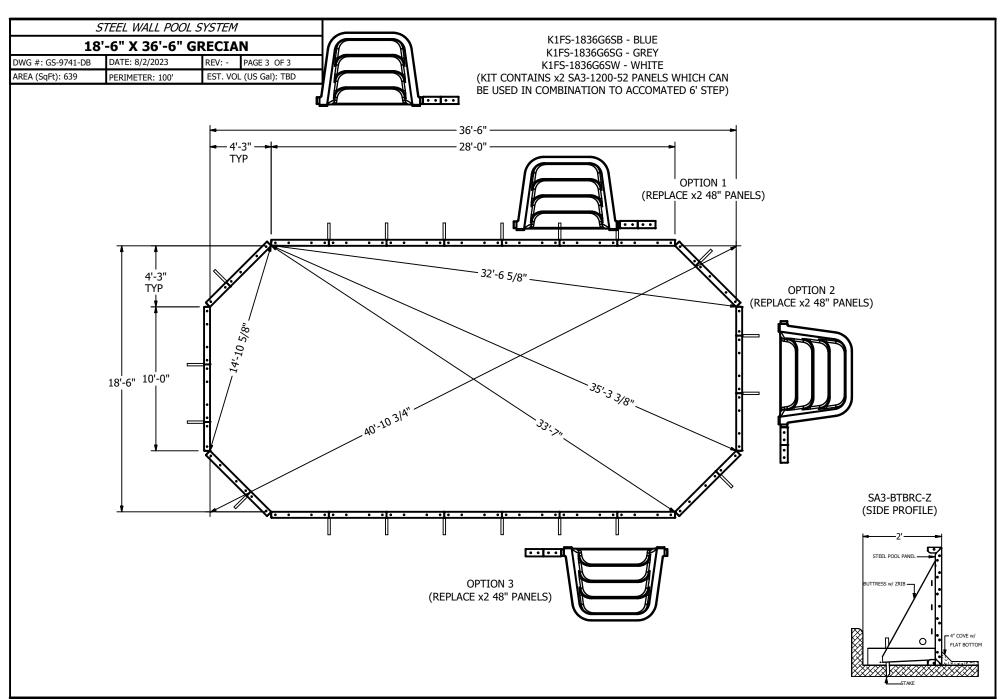
Signage must be permanantly attached around the perimeter of the pool.

This DOCUMENT IS FOR ILLUSTRATIVE PURPOSES ONLY.

Original Equipment Manufacturer makes only those representations which are stated in its written warranty. Any other representations, statements, or contracts made by the dealer/contractor to the customer regarding any components produced by the contractor in the construction methods illustrated here are suggestions and apply only to normal ground conditions. There may be additional precautions and/or methods of construction. The responsibility of the contractor who is not an agent or employee of Original Equipment Manufacturer. The construction methods illustrated here are suggestions and apply only to normal ground conditions. This is to be determined by and is the responsibility of the contractor who is not an agent of the manufacturer of the component parts. Installation is to be done in accordance with all federal, state and local building codes, as well as AN.S.1/M.S.P.I., age, per RECOMMENDED FOR TOXINSTALL DIVING BOARDS AND/OR SLIDING EQUIPMENT ON RESIDENTIAL POOLS. If diving boards and/or sliding equipment is installed by the contractor, such diving boards and sliding equipment MUST BE INSTALLED WITHIN THE GUIDELINES ESTABLISHED BY ANSI/NSPI/ASPA RECOMMENDED STANDTARDS, AND IN ACCORDANCE WITH ALL APPLICABLE STATE AND LOCAL CODES AND REGULATIONS.









DANGER: DIVING MAY RESULT IN SERIOUS INJURY OR DEATH.

Signage must be permanantly attached around the perimeter of the pool.

This DOCUMENT IS FOR ILLUSTRATIVE PURPOSES ONLY.

Original Equipment Manufacturer makes only those representations which are stated in its written warranty. Any other representations, statements, or contracts made by the dealer/contractor to the customer regarding any components produced by the contractor in the construction methods illustrated here are suggestions and apply only to normal ground conditions. There may be additional precautions and/or methods of construction. The responsibility of the contractor who is not an agent or employee of Original Equipment Manufacturer. The construction methods illustrated here are suggestions and apply only to normal ground conditions. This is to be determined by and is the responsibility of the contractor who is not an agent of the manufacturer of the component parts. Installation is to be done in accordance with all federal, state and local building codes, as well as AN.S.1/M.S.P.I., age, per RECOMMENDED FOR TOXINSTALL DIVING BOARDS AND/OR SLIDING EQUIPMENT ON RESIDENTIAL POOLS. If diving boards and/or sliding equipment is installed by the contractor, such diving boards and sliding equipment MUST BE INSTALLED WITHIN THE GUIDELINES ESTABLISHED BY ANSI/NSPI/ASPA RECOMMENDED STANDTARDS, AND IN ACCORDANCE WITH ALL APPLICABLE STATE AND LOCAL CODES AND REGULATIONS.



