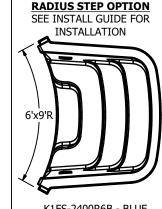
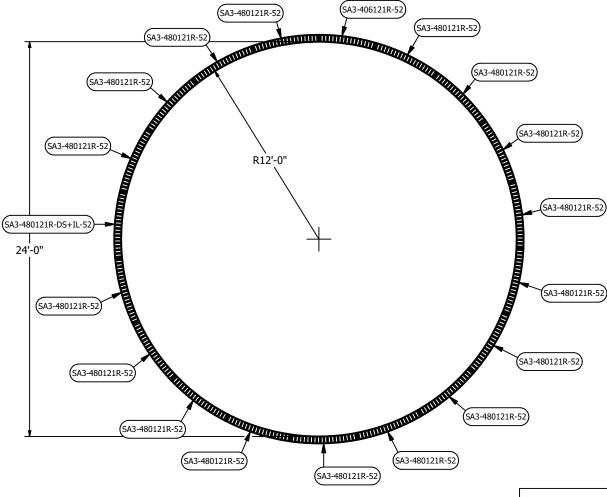
STEEL WALL POOL SYSTEM			
24' ROUND			
DWG #: GS-9748-DB	DATE: 8/1/2023	REV: -	PAGE 1 OF 3
AREA (SqFt): 453	PERIMETER: 75.4	EST. VOL (US Gal): TBD	

24 ROUND SEMI INGROUND KIT





K1FS-2400R6B - BLUE K1FS-2400R6G - GREY K1FS-2400R6W - WHITE



BILL OF MATERIALS			
QTY	PART NUMBER	DESCRIPTION	
1	SA3-406121R-52	Stl Pnl 40 3/4" x 12'R (52" Tall) 1-Rib	
17	SA3-480121R-52	Stl Pnl 48" x 12'R (52" Tall)-1 Rib	
1	SA3-480121R-DS+IL-52	Stl Pnl 48"x 12'R DB Skim+Inlet Lft (52" Tall)-1 Rib	

1	BRACE / HARDWARE OPTIONS			
	QTY PART NUMBER 1 HW-2002		DESCRIPTION	
			Hdw Steel/Rrd Kit	
2			Hdw Steel Add-on Kit (3/8" Bolts-100, 3/8" Nuts-100)	

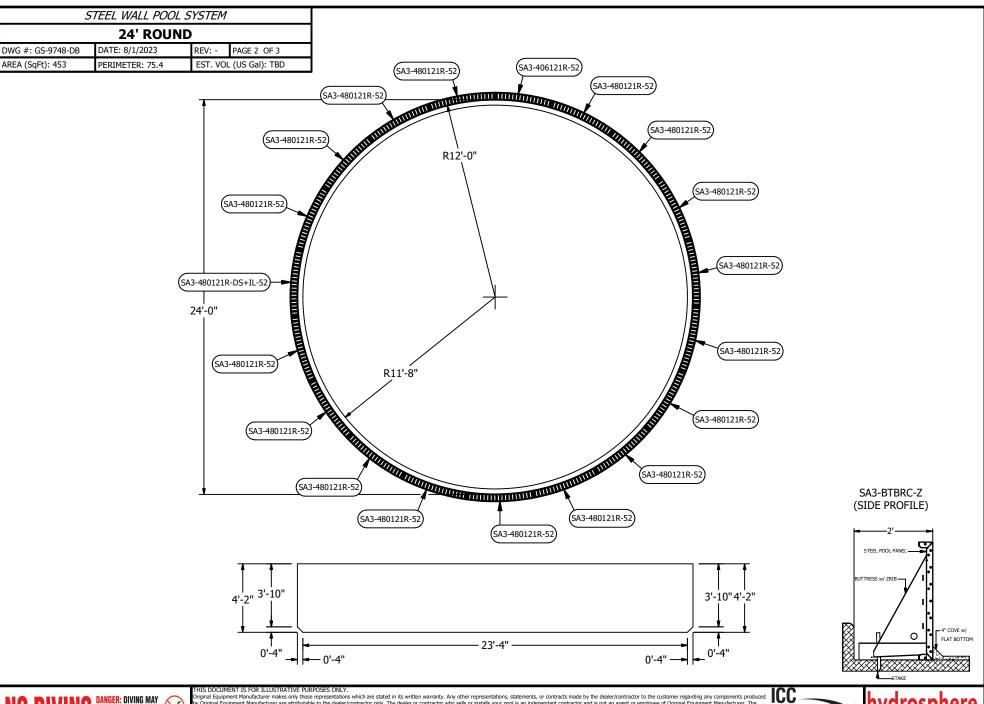
		CO. 1.10			
	QTY	PART NUMBER	DESCRIPTION		
		HW-2019	Hdw On Ground No-Diving Kit		
1	1		(7/bag) *Mandatory Safety		
			Signage*		
	1	HW-1007	Hdw 12x1" Tek Screws - 100/Box		
10		ATFC - 9601FCG	Alu Txt 8' F-Channel –		
	10	ATFC - 9001FCG	Straight/Radius Grey - 1/Box		

COPING



ITIS DUCUMENT IS FOR ILLUSTRATIVE PURPUSES UNIT.
Injurial Equipment Manufacturer makes only those representations which are stated in its written warranty. Any other representations, statements, or contracts made by the dealer/contractor to the customer reparding any components produced by Original Equipment Manufacturer are attributable to the dealer/contractor only. The dealer or contractor who sells or installs your pool is an independant contractor and is not an agent or employee of Original Equipment Manufacturer. The oristruction methods illustrated here are suggestions and apply only to normal ground conditions. This responsibility is the contractor's. A safety line, with buops, is to be emanemently active of 13°0 to the shallow side of the point of first slope change. -Different methods and precautions may be dictated by various ground conditions. This is to be determined by and is the responsibility of the contractor who is not a agent of the manufacturer of the component parts. -Installation is to be done in accordance with all federal, state and local building codes, as well as A.N.S.J.N.S.P.J.N.S.P.S. P.E.COMMENDED TO NOT INSTALL IN DIVINE ANABOLD IN DIVINE ANABOLD TO NOT INSTALL THE DIVINE ANABOLD TO NOT INSTALL THE DIVINE ANABOLD TO NOT INSTALL THE DIV Signage must be permanantly attached any perma





around the perimeter of the pool.

THIS DOCUMENT IS FOR ILLUSTRATIVE PURPOSES ONLY.

Original Equipment Manufacturer makes only those representations which are stated in its written warranty. Any other representations, statements, or contracts made by the dealer/contractor to the customer regarding any components produced by Original Equipment Manufacturer are attributable to the dealer/contractor only. The dealer or contractor who sells or installs your pool is an independent contractor and is not an agent or employee of Original Equipment Manufacturer. The contractor who sells or installs your pool is an independent contractor and is not an agent or employee of Original Equipment Manufacturer. The produced by Original Equipment Manufacturer are attributable to the dealer/contractor only. The dealer or contractor who sells or installs your pool is an independent contractor and is not an agent or employee of Original Equipment Manufacturer. The produced by Original Equipment Manufacturer. The produced by Original Equipment Manufacturer are attributable to the dealer/contractor only. The dealer or contractor who sells or installs your pool is an independent contractor. S. and self-in, lie, with buosy, is to be permanently attached 1-0" to the shallow side of the point of first slope change. -Different methods and precautions mady be dictated by various ground conditions. This is to be determined by and is the responsibility of the contractor who is not an agent or permanently attached 1-0" to the shallow side of the point in first slope change. -Different methods and precautions and/or precautions and/or precautions with signage. -TI SECOMMENDED TRANDARDS -NO DIVING' signage must be permanently attached to the entire perimeter of the pool. See instructions with signage. -TI SECOMMENDED TRANDARDS -NO DIVING' signage must be permanently attached to the entire perimeter of the pool. See instructions with signage. -TI SECOMMENDED TRANDARDS -NO DIVING' signage must be permanently attached to the entire perimeter of the pool. See instructions with sign

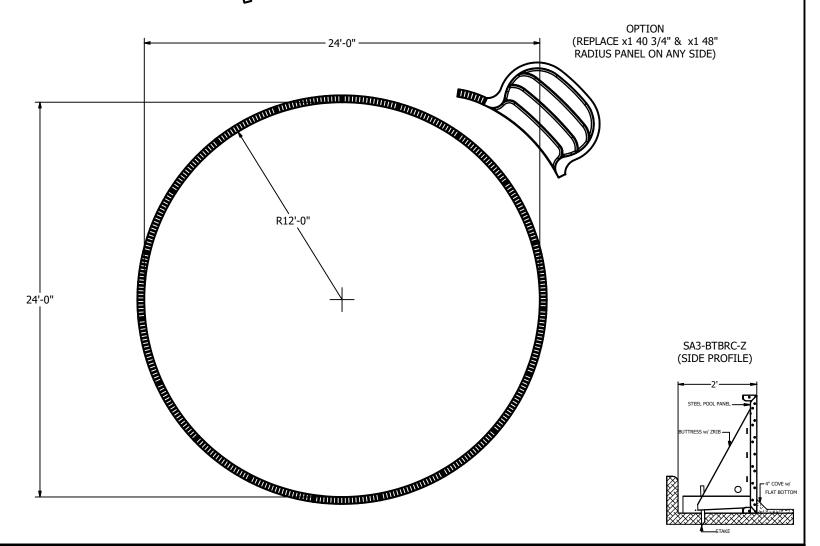




STEEL WALL POOL SYSTEM			
24' ROUND			
DWG #: GS-9748-DB	DATE: 8/1/2023	REV: -	PAGE 3 OF 3
AREA (SqFt): 453	PERIMETER: 75.4	EST. VOL (US Gal): TBD	



K1FS-2400R6RB - BLUE K1FS-2400R6RG - GREY K1FS-2400R6RW - WHITE (KIT CONTAINS x1 SA3F-1730R-52 WHICH CAN BE USED IN COMBINATION TO ACCOMATED 6'R STEP)





THIS DOCUMENT IS FOR ILLUSTRATIVE PURPOSES ONLY.

Original Equipment Manufacturer makes only those representations which are stated in its written warranty. Any other representations, statements, or contracts made by the dealer/contractor to the customer regarding any components produced by Original Equipment Manufacturer are attributable to the dealer/contractor only. The dealer or contractor who sells or installs your pool is an independent contractor and is not an agent or employee of Original Equipment Manufacturer. The contractor who sells or installs your pool is an independent contractor and is not an agent or employee of Original Equipment Manufacturer. The produced by Original Equipment Manufacturer are attributable to the dealer/contractor only. The dealer or contractor who sells or installs your pool is an independent contractor and is not an agent or employee of Original Equipment Manufacturer. The produced by Original Equipment Manufacturer. The produced by Original Equipment Manufacturer are attributable to the dealer/contractor only. The dealer or contractor who sells or installs your pool is an independent contractor. S. and self-in, lie, with buosy, is to be permanently attached 1-0" to the shallow side of the point of first slope change. -Different methods and precautions mady be dictated by various ground conditions. This is to be determined by and is the responsibility of the contractor who is not an agent or permanently attached 1-0" to the shallow side of the point in first slope change. -Different methods and precautions and/or precautions and/or precautions with signage. -TI SECOMMENDED TRANDARDS -NO DIVING' signage must be permanently attached to the entire perimeter of the pool. See instructions with signage. -TI SECOMMENDED TRANDARDS -NO DIVING' signage must be permanently attached to the entire perimeter of the pool. See instructions with signage. -TI SECOMMENDED TRANDARDS -NO DIVING' signage must be permanently attached to the entire perimeter of the pool. See instructions with sign



