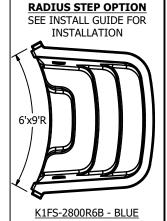


EST. VOL (US Gal): TBD

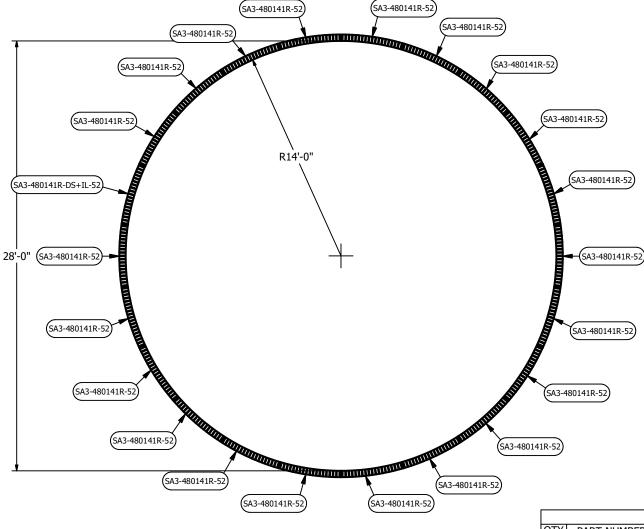
PERIMETER: 87'

AREA (SqFt): 616

28 ROUND SEMI INGROUND KIT







	BILL OF MATERIALS							
QTY	PART NUMBER	DESCRIPTION						
21	SA3-480141R-52	Stl Pnl 48" x 14'R (52" Tall)- 1 Rib						
1	SA3-480141R-DS+IL-52	Stl Pnl 48" x 14'R DB Skim+Inlet Lft (52" Tall)-1 Rib						
	THIS DOCUMENT IS FOR ILLUSTRATIVE PURPOSES ONLY.							

	BRACE / HARDWARE OPTIONS							
		QTY	PART NUMBER	NUMBER DESCRIPTION				
		1	HW-2002	Hdw Steel/Rrd Kit				
		3		Hdw Steel Add-on Kit (3/8" Bolts-100, 3/8" Nuts-100)				
_	_			Doi: 100/ 5/0 1146 100/				

 COPING

 QTY
 PART NUMBER
 DESCRIPTION

 1
 HW-2019
 Hdw On Ground No-Diving Kit (7/bag) *Mandatory Safety Signage*

 1
 HW-1007
 Hdw 12x1" Tek Screws - 100/Box

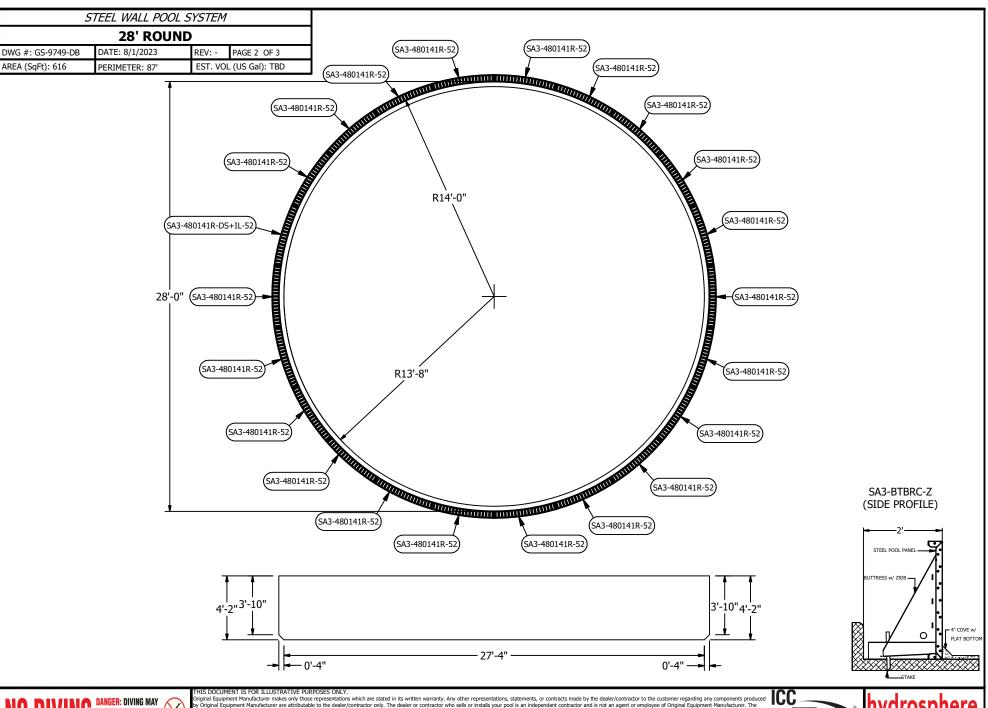
 11
 ATFC - 9601FCG
 Alu Txt 8' F-Channel - Straight/Radius Grey - 1/Box



THIS DOCUMENT IS FOR ILLUSTRATIVE PURPOSES ONLY.

Original Equipment Manufacturer makes only those representations which are stated in its written warranty. Any other representations, statements, or contracts made by the dealer/contractor to the customer regarding any components produced by Original Equipment Manufacturer are attributable to the dealer/contractor only. The dealer or contractor who sells or installs your pool is an independant contractor and is not an agent or employee of Original Equipment Manufacturer. The construction methods literated here are suggestions and apply only to normal ground conditions. There may be additional precautions and for methods of construction. The responsibility is the contractor's. As aftery line, with buosy, is to be permanently attached it-0" to the shallow side of the point of first slope change. Officerer methods and precautions may be dictated by various ground conditions. This is to be determined by and is the responsibility of the contractor who is not an agent of the manufacturer of the component parts. Installation is to be done in accordance with all federal, state and local building codes, as well as A.N.S.I.N.S.P.I. suggested standards. -80TTIOM 5TOOTINSTALL DIVING BOARDS AND/OR SLIDING EQUIPMENT ON RESIDENTIAL POOLS. If diving boards and/or silding equipment is installed by the contractor, such diving boards and sliding equipment MUST BE INSTALLED WITHIN THE GUIDMENT ON RESIDENTIAL POOLS. If diving boards and/or silding equipment is installed by the contractor, such diving boards and sliding equipment MUST BE INSTALLED WITHIN THE GUIDMENT ON RESIDENTIAL POOLS. If diving boards and/or silding equipment is installed by the contractor, such diving boards and sliding equipment MUST BE INSTALLED WITHIN THE GUIDMENT ON RESIDENTIAL POOLS. If diving boards and/or silding equipment is installed by the contractor, such diving boards and sliding equipment MUST BE INSTALLED WITHIN THE





around the perimeter of the pool.

THIS DOCUMENT IS FOR ILLUSTRATIVE PURPOSES ONLY.

Original Equipment Manufacturer makes only those representations which are stated in its written warranty. Any other representations, statements, or contracts made by the dealer/contractor to the customer regarding any components produced by Original Equipment Manufacturer are attributable to the dealer/contractor only. The dealer or contractor who sells or installs your pool is an independent contractor and is not an agent or employee of Original Equipment Manufacturer. The contractor who sells or installs your pool is an independent contractor and is not an agent or employee of Original Equipment Manufacturer. The produced by Original Equipment Manufacturer are attributable to the dealer/contractor only. The dealer or contractor who sells or installs your pool is an independent contractor and is not an agent or employee of Original Equipment Manufacturer. The produced by Original Equipment Manufacturer. The produced by Original Equipment Manufacturer are attributable to the dealer/contractor only. The dealer or contractor who sells or installs your pool is an independent contractor. S. and self-in, lie, with buosy, is to be permanently attached 1-0" to the shallow side of the point of first slope change. -Different methods and precautions mady be dictated by various ground conditions. This is to be determined by and is the responsibility of the contractor who is not an agent or permanently attached 1-0" to the shallow side of the point in first slope change. -Different methods and precautions and/or precautions and/or precautions with signage. -TI SECOMMENDED TRANDARDS -NO DIVING' signage must be permanently attached to the entire perimeter of the pool. See instructions with signage. -TI SECOMMENDED TRANDARDS -NO DIVING' signage must be permanently attached to the entire perimeter of the pool. See instructions with signage. -TI SECOMMENDED TRANDARDS -NO DIVING' signage must be permanently attached to the entire perimeter of the pool. See instructions with sign

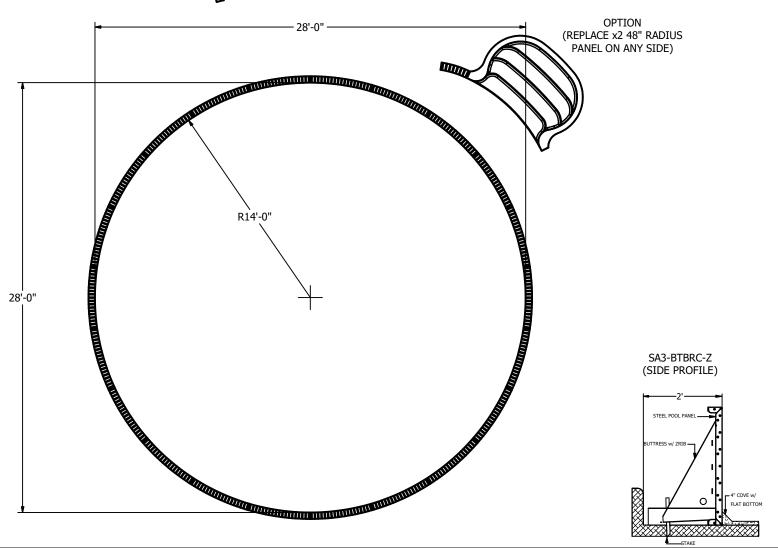




STEEL WALL POOL SYSTEM							
28' ROUND							
6 #: GS-9749-DB	DATE: 8/1/2023	REV: -	PAGE 3 OF 3				
A (SgFt): 616	PERIMETER: 87'	EST. VOL	(US Gal): TBD				



K1FS-2800R6RB - BLUE K1FS-2800R6RG - GREY K1FS-2800R6RW - WHITE (KIT CONTAINS x1 SA3F-2460R-52 WHICH CAN BE USED IN COMBINATION TO ACCOMATED 6'R STEP)





DANGER: DIVING MAY RESULT IN SERIOUS INJURY OR DEATH.

Signage must be permanently attached around the perimeter of the pool.

This DOCUMENT IS FOR ILLUSTRATIVE PURPOSES ONLY.

Original Equipment Manufacturer makes only those representations which are stated in its written warranty. Any other representations, statements, or contracts made by the dealer/contractor to the customer regarding any components produced by the contractor in the construction methods illustrated here are suggestions and apply only to normal ground conditions. The remay be additional precautions and/or methods of construction. The responsibility of the contractor who is not an agent or employee of Original Equipment Manufacturer. The construction methods illustrated here are suggestions and apply only to normal ground conditions. This is to be determined by and is the responsibility of the contractor who is not an agent of the manufacturer of the component parts. Installation is to be done in accordance with all federal, state and local building codes, as well as AN.S.1/M.S.P.I., aggested standards. BOTTOM SPECIFICATIONS MUST MEET OR EXCEED AND/OR SLIDING EQUIPMENT ON RESIDENTIAL DIVING BOARDS AND/OR SLIDING EQUIPMENT ON RESIDENTIAL DIVING BOARDS AND/OR SLIDING EQUIPMENT ON RESIDENTIAL DIVING BOARDS AND/OR SLIDING EQUIPMENT ON RESIDENTIAL POOLS. If diving boards and/or sliding equipment is installed by the contractor, such diving boards and sliding equipment MUST BE INSTALLED WITHIN THE GUIDELINES ESTABLISHED BY ANSI/NSPI/ASPA RECOMMENDED STANDTARDS, AND IN ACCORDANCE WITH ALL APPLICABLE STATE AND LOCAL CODES AND REGULATIONS.



